What is the role that development agencies can play and what is DFID doing?

# Circular Economy, Oceans and Plastic Pollution





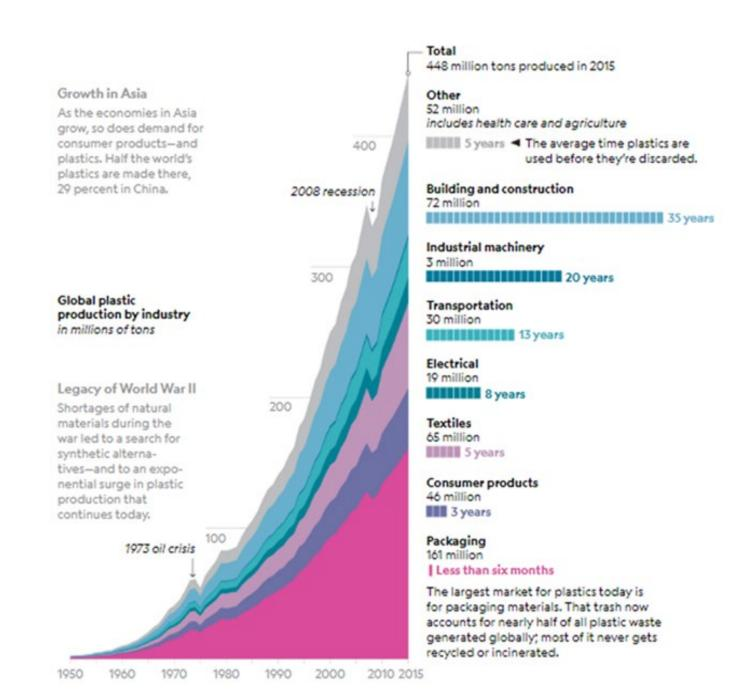


#### Some key facts and figures

- According to an estimate by Geyer et al. (2017), there are currently around 9.2 billion tons of plastic in the world;
- 50 % of consumer plastic is used just once and thrown away and we currently recover only 5% of the plastics we produce;
- Annually approximately 500 billion plastic bags are used worldwide. More than one million bags are used every minute.
- Jambeck et al. (2015) estimated that 8 million metric tons of plastic entered the oceans in 2010 alone;
- Plastic chemicals can be absorbed by the body, 93 percent of Americans age six or older test positive for Bisphenol A (BPA), an industrial chemical that has been used to make certain plastics and resins since the 1960s.
- Some of these compounds found in plastic have been found to alter hormones or have other potential human health effects.

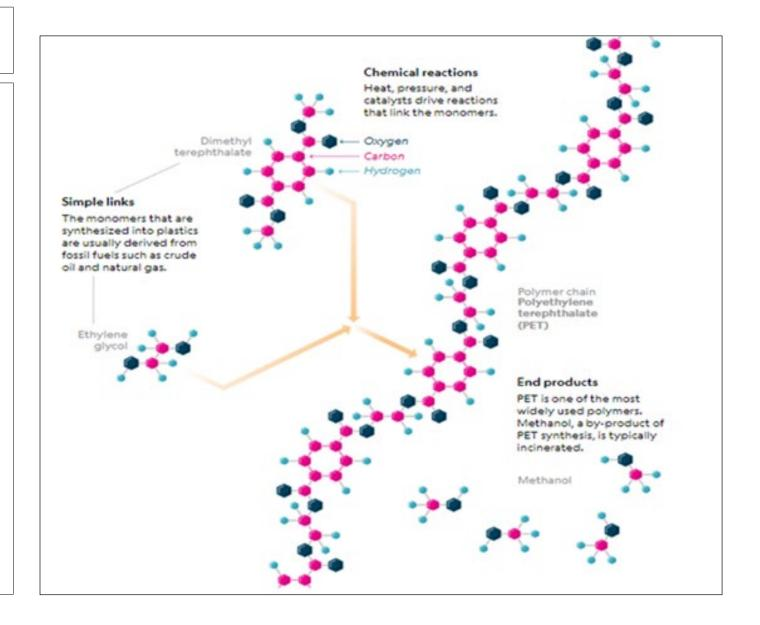
#### The life story of plastics

- Plastic was invented in the late 19th century, but mass-production only took-off around 1950 and the pace of production shows no signs of slowing;
- Of the total amount of plastics produced from 1950 to 2015, roughly half was produced in just the last 13 years;
- Over the last ten years we have produced more plastic than during the whole of the last century.
- Virtually every piece of plastic that was ever made still exists in some shape or form (with the exception of the small amount that has been incinerated).



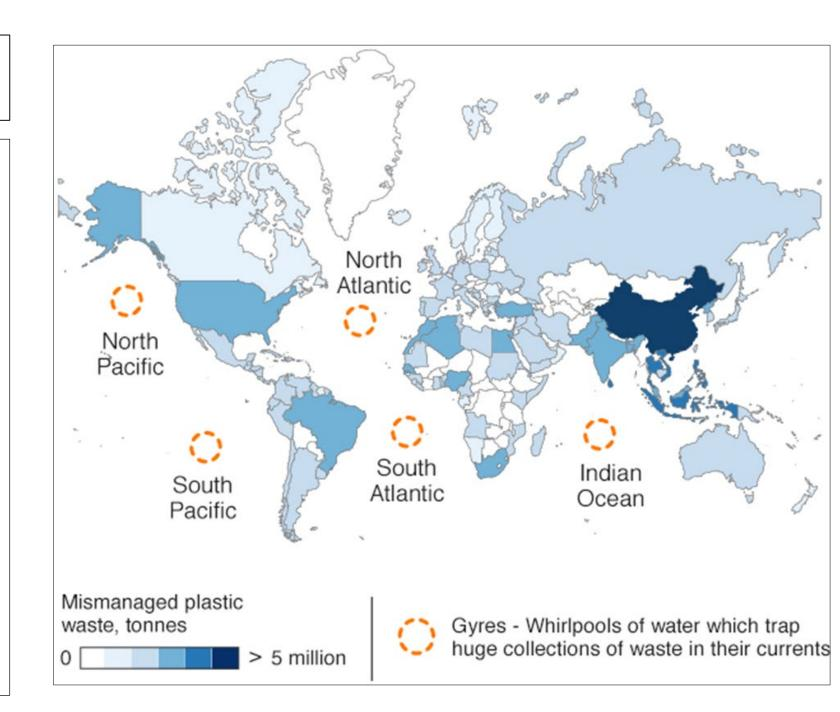
#### Plastic as a material

- Plastic is a very durable and versatile material, which has found many uses and applications in everyday life;
- It takes 500-1,000 years for most types of commonly used plastic to degrade;
- It's unclear how long it will take for commonly-found "domestic use" plastic waste to completely biodegrade into its constituent molecules - estimates range from 450 years to never.
- Most plastics don't biodegrade in any meaningful sense, so the plastic waste humans have generated could be with us for hundreds or even thousands of years (UoG, 2017).



## Plastic in the oceans and the environment

- A substantial amount of all plastic waste produced every year will eventually end up in the world's oceans;
- Jambeck et al. (2015) estimated that between 5.3 million and 14 million tons each year just from coastal regions;
- Contamination of freshwater systems and terrestrial habitats is also increasingly reported (Wagner et al. 2014);
- Plastic waste is now so ubiquitous in the environment that it has been suggested as a geological indicator of the Anthropocene era (Zalasiewicz et al. 2016)



#### Recent data and evidence on source of ocean plastic pollution:

Plastic debris in the marine environment is widely documented, but the quantity of plastic entering the ocean from waste generated on land is unknown;

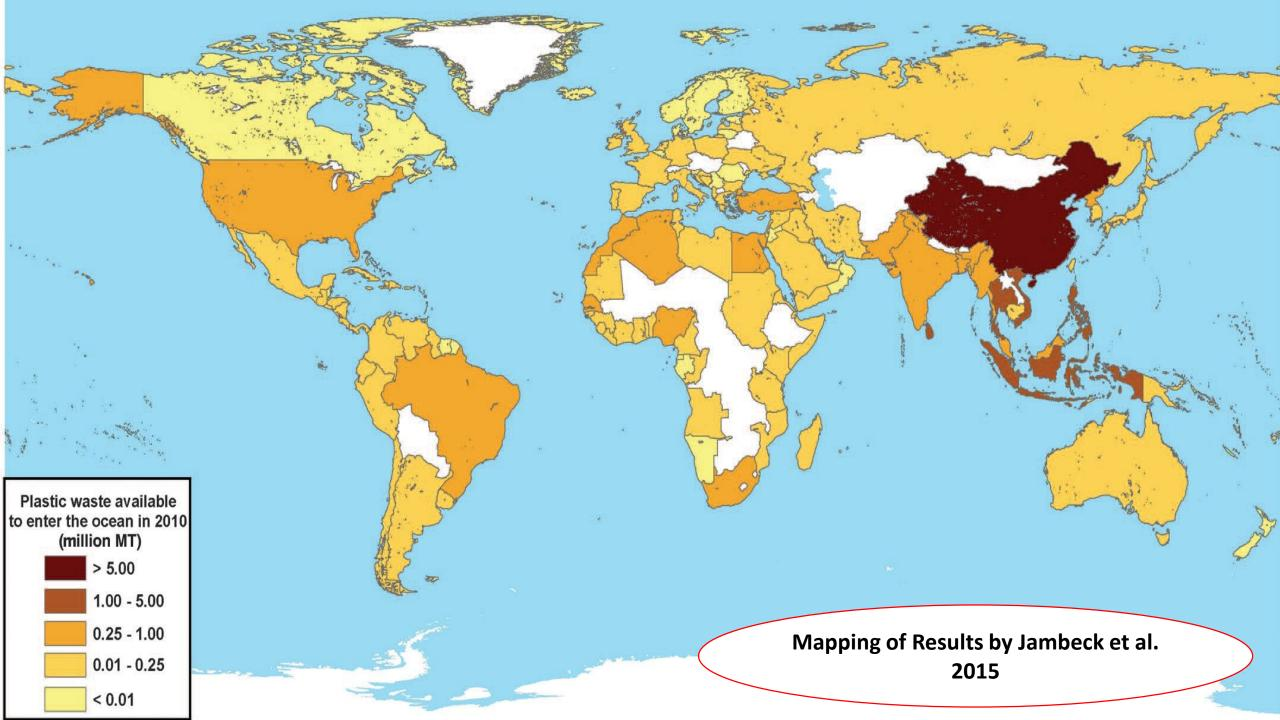
Jambeck et al. estimated the amount of plastic waste entering the ocean from each country by linking global data on solid waste, population density, and economic status;

■ They calculated that 275 million metric tons (MT) of plastic waste was generated in 192 coastal countries in 2010, with 4.8 to 12.7 million MT entering the ocean;

 Population size and the quality of waste management systems largely determine which countries contribute the greatest mass of uncaptured waste available to become plastic marine debris.

Rank	Country	Econ. classif.	Coastal pop. [millions]	Waste gen. rate [kg/ppd]	% plastic waste	% mismanaged waste	Mismanaged plastic waste [MMT/year]	% of total mismanaged plastic waste	Plastic marine debris [MMT/year]
1	China	UMI	262.9	1.10	11	76	8.82	27.7	1.32-3.53
2	Indonesia	LMI	187.2	0.52	11	83	3.22	10.1	0.48 - 1.29
3	Philippines	LMI	83.4	0.5	15	83	1.88	5.9	0.28-0.75
4	Vietnam	LMI	55.9	0.79	13	88	1.83	5.8	0.28 - 0.73
5	Sri Lanka	LMI	14.6	5.1	7	84	1.59	5.0	0.24-0.64
6	Thailand	UMI	26.0	1.2	12	75	1.03	3.2	0.15 - 0.41
7	Egypt	LMI	21.8	1.37	13	69	0.97	3.0	0.15 - 0.39
8	Malaysia	UMI	22.9	1.52	13	57	0.94	2.9	0.14 - 0.37
9	Nigeria	LMI	27.5	0.79	13	83	0.85	2.7	0.13 - 0.34
10	Bangladesh	LI	70.9	0.43	8	89	0.79	2.5	0.12 - 0.31
11	South Africa	UMI	12.9	2.0	12	56	0.63	2.0	0.09-0.25
12	India	LMI	187.5	0.34	3	87	0.60	1.9	0.09-0.24
13	Algeria	UMI	16.6	1.2	12	60	0.52	1.6	0.08 - 0.21
14	Turkey	UMI	34.0	1.77	12	18	0.49	1.5	0.07-0.19
15	Pakistan	LMI	14.6	0.79	13	88	0.48	1.5	0.07-0.19
16	Brazil	UMI	74.7	1.03	16	11	0.47	1.5	0.07-0.19
17	Burma	LI	19.0	0.44	17	89	0.46	1.4	0.07-0.18
18*	Morocco	LMI	17.3	1.46	5	68	0.31	1.0	0.05-0.12
19	North Korea	LI	17.3	0.6	9	90	0.30	1.0	0.05-0.12
20	United States	HIC	112.9	2.58	13	2	0.28	0.9	0.04-0.11

<sup>\*</sup>If considered collectively, coastal European Union countries (23 total) would rank eighteenth on the list



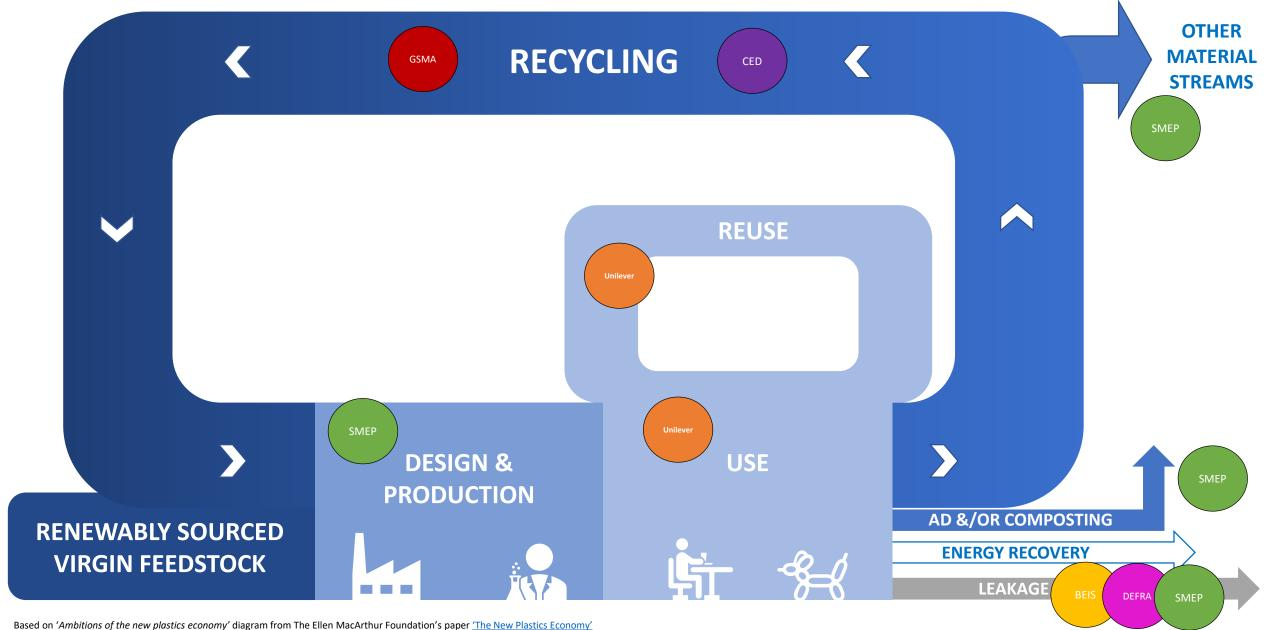
#### Conclusions and reflections from a donors perspective:

- Without waste management infrastructure improvements, the cumulative quantity of plastic waste available to enter the ocean from land is predicted to increase tenfold by 2025;
- Our waste will continue to grow with increased population and increased per capita consumption associated with economic growth, especially in urban areas and developing African countries;
- Long-term solutions will likely include waste reduction and "downstream" waste management strategies such as expanded recovery systems and extended producer responsibility;
- Improving waste management infrastructure in developing countries is paramount and will require substantial resources and time;
- Economic cost of implementation, as well as socio-cultural, environmental, and other factors that affect infrastructure development or behavioral change, would improve the evaluation of mitigation strategies;
- Investment from government agencies in developing countries alone will not be sufficient to tackle the problem in the timespan needed, especially if considering concurring budgetary pressure from Climate change development needs etc.;
- Developing agencies have a key role to play in assisting partner governments in developing countries to tackle the global problem of plastic pollution.

(Source: Jambeck et al. 2015)



#### **Planned UK-HMG interventions on Plastics**



#### The Sustainable Manufacturing and Environmental Pollution (SMEP) programme

- A £25million research programme funded by DFID-UKaid over a period of 5 FYs;
- Aimed at reducing the levels of pollution generated by manufacturing processes in developing countries;
- DFID-UKaid is partnering with the Trade, Environment and Sustainable Development Branch (TED) of the United Nations Conference on Trade and Development (UNCTAD), which is based in Geneva;
- UNCTAD-TED will provide a range of technical assistance and support services to the programme, as well as ensuring political leverage at the country level and with multinational corporations, whose involvement will be key to the success of the programme. It will also provide some in-kind contribution to the programme.

### The SMEP programme (continued)

The programme will aim to achieve its objectives by implementing the following activities:

- Funding research to develop the evidence to support practical solutions with a high chance of take up and impact;
- Developing and testing innovative technology-based solutions that improve the environmental impacts of manufacturing;
- o **Identifying and developing suitable supporting business models and policies** to adopt innovative technology-based solutions.
- Development and testing of new symbiotic production processes that reduce environmental waste and establish new sources of wealth and growth.
- o Funding R&D activities to address the problem of **plastic ocean pollution**, which was recently highlighted as a key issue in developing countries.
- Co-design/ development of toolkits to be used by policy makers and planners.