UNITED NATIONS CONFERENCE ON TRADE AND DEVELOPMENT

Non-Tariff Measures (NTMs)

Teachings and the way ahead

Ms. Seul Lee, Associate Economic Affairs Officer (<u>Seul.Lee@un.org</u>) UNCTAD (unctad.org/ntm)



What are Non-Tariff Measures?

Excerpt from the Export Guide of Virgin Coconut Oil

3.2.1 Australia

- a. Hygienic and quality requirements
 - Requirement to be clean and free of contaminant seed, soil, animal and plant debris and other biosecurity risk materials
 - Extraneous residue limit (DDT), 1 mg per kg, for edible vegetable oil
 - Maximum level of natural toxicants (Erucic acid), 20,000 mg per kg, for edible oil
 - Requirement to use permitted processing aids and food additives

b. Testing

- Microbiological Analysis
- Chemical analysis

c. Packaging

Each consignment of goods to be packed in clean and new packaging

3.2.2 European Union (1) Virgin coconut oil as food

- a. Hygienic and quality requirements
- Maximum level of contaminants
 - o Metal, 0,10mg per kg wet weight for oils
 - Sum of dioxins (WHO-PCDD/F-TEQ) 0,75 pg per g fat, for vegetable oils and fats
 - Sum of dioxins and dioxin-like PCBS (WHOPCDD/F-PCBTEQ) 1,25 pg per g fat, for vegetable oils and fats
 - Sum of PCB28, PCB52, PCB101, PCB138, PCB153 and PCB180 (ICES 6) 40 ng per g fat, for vegetable oils and fats
 - Benzo(a)pyrene 2,0µg per kg, for coconut oil intended for direct human consumption or use as an ingredient in food
 - Sum of benzo(a)pyrene, benz(a)anthracene, benzo(b)fluoranthene and chrysene 20,0µg per kg, for Coconut oil intended for direct human consumption or use as an incredient in food

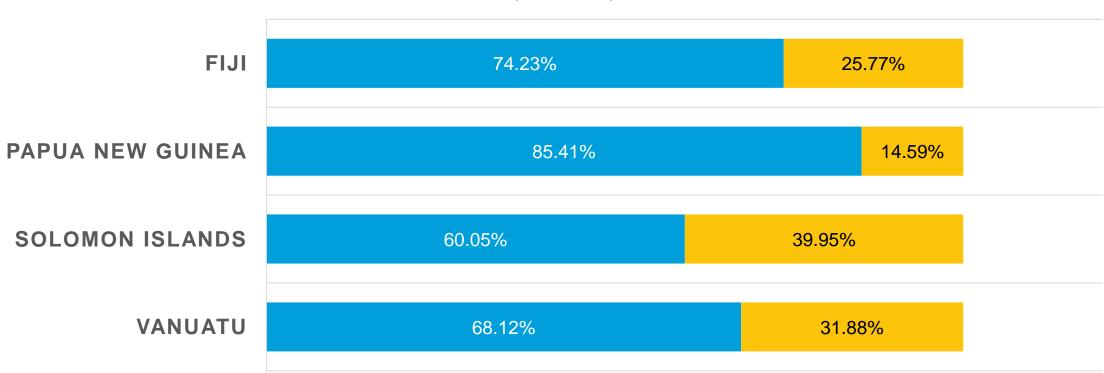
Overview

	Fiji	Papua New Guinea	Solomon Islands	Vanuatu
Cut-Off Year	2021	2017, 2021	2021	2021
Regulations	79	<u>195</u>	64	73
NTMs	388	<u>795</u>	388	<u>276</u>
Agencies	25	33	16	17
Sources	Centralized	Decentralized	Decentralized	Decentralized
Data Publication	0	Х	0	0



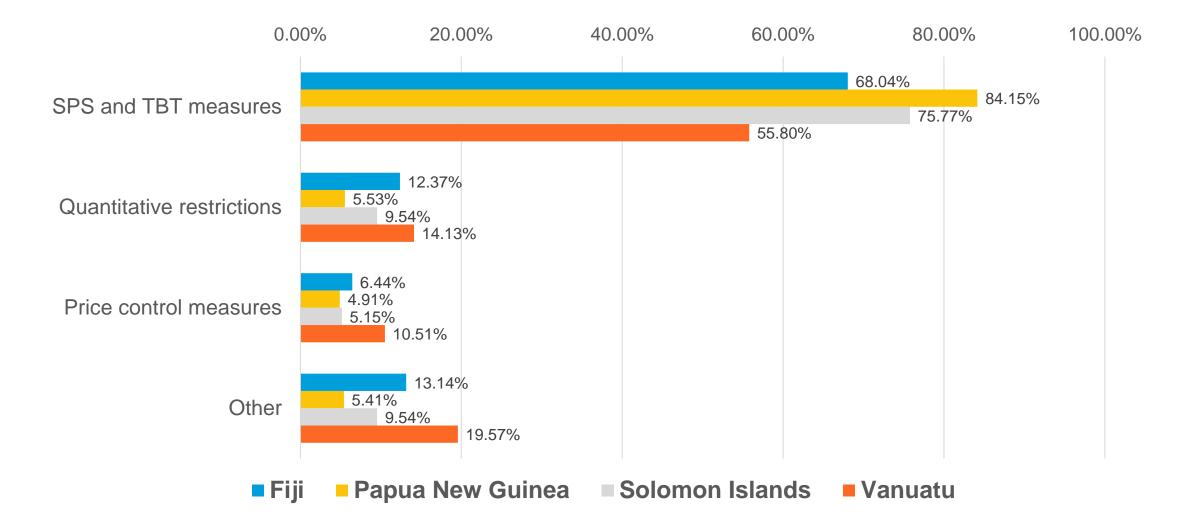
• When frozen beef goes from Vanuatu to Solomon Islands, What are the requirements of Solomon Islands?

Share of Import and Export Measures



Import Export

Share of Measure Types



Teachings

- 1. Most regulated sectors are common. \rightarrow Seek regulatory cooperation.
- 2. Least regulated sectors are different. \rightarrow Learn from others.
- 3. Several regulations are outdated.

 \rightarrow Update the regulations.

1. Most regulated sectors are common.

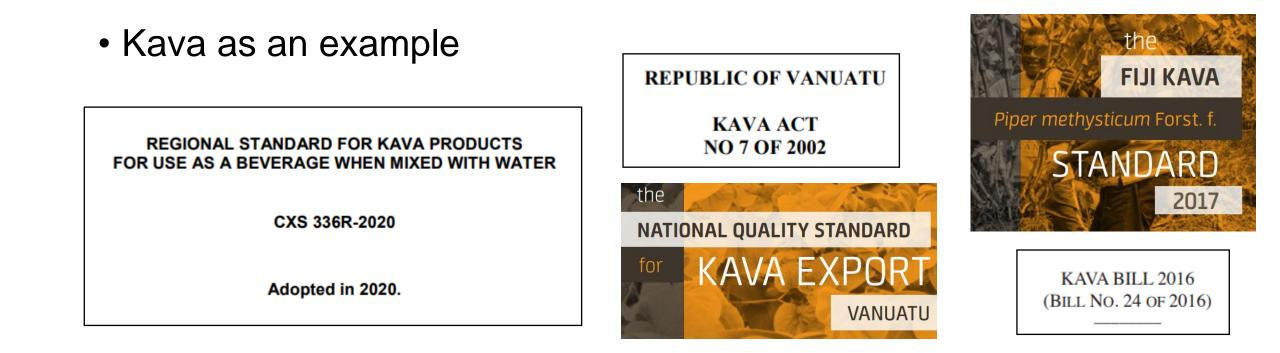
Fiji	Papua New Guinea	Solomon Islands	Vanuatu
<u>Ani</u>	<u>mals, animal products, p</u>	lants and plant produc	<u>cts</u>
Specific types of food	Specific types of food	Fish	Alcoholic beverages
Hazardous substances and wastes	Telecommunication equipment		

(Counting based on the number of regulations)

1. Seek regulatory cooperation.

- Similar regulations allow easier export and import, lowering the cost of compliance. Also, they can strengthen the MSG's negotiating position.
- Harmonization with international/regional standards, Equivalence, Mutual recognition.

1. Seek regulatory cooperation.



In a milestone move for its emerging kava industry, the Solomon Islands today launched its National Kava Quality Standard and a Kava Industry Working Group (Kava IWG) with the support of the Australia and New Zealand funded Pacific Horticultural and Agricultural Market Access Plus (PHAMA Plus) program.

2. Least regulated sectors are different.

	Fiji	Papua New Guinea	Solomon Islands	Vanuatu
Cultural artefacts	Х	0	0	0
Electrical appliance (e.g., energy efficiency of refrigerators)	0	Х	0	0
Telecommunication equipment	0	0	Х	0
Land Transport (e.g., safety of used cars)	0	0	Х	0
Hazardous substances and wastes	0	0	Х	Х
Specific types of food	0	0	0	Х
Metrology	0	0	0	Х
Plastic bags	0	Х	Х	?

2. Learn from others.

- Is this a missing hole?
- How do other countries regulate this sector?
 - Substance and format of regulations

2. Learn from others.

• Specific types of food as an example

• Fiji, Solomon Islands Schedules – Papua New Guinea AQC, PQC

	SUPPLEMENT to the Solomon Islands Gazette		
FOURTEENTH SCHEDULE (Regulation 36 (1))	Thursday 25 th November, 2010 S.I. No.70		
FOOD SAFETY ACT 2003 FOOD SAFETY REGULATIONS 2008	[Legal Notice No. 154] PURE FOOD (FOOD CONTROL) REGULATIONS 2010		
STANDARDS ON MEAT AND MEAT PRODUCTS	ELEVENTH SCHEDULE (Regulation 64(8))		
	STANDARDS ON CEREAL AND CEREAL PRODUCTS		

3. Several regulations are outdated.

• Pesticides Regulations as an example

Fiji	Papua New Guinea	Solomon Islands	Vanuatu
Pesticides Regulations 1971	Environmental Contaminants (Pesticides) Regulation 1988	Safety at Work (Pesticides) Regulations	Pesticides (Control) Act 1993
Commenced on 17 September 1971 Last updated on 10 November 1972	Commenced on 6 September 1988	Commenced on 1 January 1983 Presumed to be last updated in 1984	<i>Commenced on 16 March 1998</i>

3. Update the regulations.

- Reflect new types of pesticides, new scientific findings, etc.
- Together as a region?

Versions of this Act		
Hazardous Substances and New Organisms Act 1996 (Viewing now)	as at 05 October 2023	Print/Download PDF (1.5MB) 🔁
Hazardous Substances and New Organisms Act 1996	as at 24 August 2023	Print/Download PDF (1.5MB) 👘
Hazardous Substances and New Organisms Act 1996	as at 01 November 2022	Print/Download PDF (1.5MB) 🔁
Hazardous Substances and New Organisms Act 1996	as at 01 July 2022	Print/Download PDF (1.5MB) 👘
Hazardous Substances and New Organisms Act 1996	as at 12 April 2022	Print/Download PDF (1.5MB) 1
Hazardous Substances and New Organisms Act 1996	as at 28 October 2021	Print/Download PDF (1.5MB) 👘
Hazardous Substances and New Organisms Act 1996	as at 01 April 2021	Print/Download PDF (1.4MB) 🔁

The way forward

- 1. Consider how to
 - 1) Seek regulatory cooperation
 - 2) Learn from others
 - 3) Update the regulations

- 2. Conduct measure-level analysis
- 3. Continue data improvement and update
- 4. Review the regulation publication system
 - Published?, Up-to-date?, Consolidated?, Comprehensive?, Centralized?



Thank you!

Ms. Seul Lee (<u>Seul.Lee@un.org</u>) UNCTAD (unctad.org/ntm)



Prevalence Ratio

• The average number of NTMs affecting an imported product.

Fiji	Papua New Guinea	Solomon Islands	Vanuatu	World (118 countries)
3.08	4.05	3.57	3.44	3.13



Thank you!



	Fiji	Papua New Guinea	Solomon Islands	Vanuatu
Cultural artefacts	Х	0	0	0
Metrology	Х	0	0	Х
Electrical appliance (Energy Efficiency)	0	Х	0	0
Telecommunication equipment	0	0	0	0
Land Transport (e.g., used cars)	0	0	Х	0
Pesticides	0	O (outdated)	0	0
Animal Feedings	0	0	Х	Х
Hazardous substances and wastes (Basel)	0	0	X?	Х
Fertilizers	Х	0	Х	Х
Plastic bags	0	Х	Х	Х
Sea Transport (e.g., ships)	Х	Х	Х	Х
Publications	Х	0	Х	0
Consumer items (e.g., toothpaste)	0	Х	Х	0
Specific food	Х	0	0	Х

Frequency Index / Prevalence Ratio

- The frequency index provides the share of products affected by one or more NTMs.
- The prevalence ratio captures the average number of NTMs affecting an imported product.

	Frequency Index	Prevalence Ratio
Fiji	61%	3.08
Papua New Guinea	45%	4.05
Solomon Islands	99%	3.57
Vanuatu	39%	3.44
World (118 countries)	54%	3.13