

Multi-Year Expert Meeting on Commodities and Development World Grains and Oilseeds Market Outlook UNCTAD, Geneva, 9<sup>th</sup> April 2014 Nathan Kemp, International Grains Council



#### **Grains Trade Convention (GTC)**

- Information sharing, analysis and data on global markets for wheat, coarse grains, rice and oilseeds
- Commodity coverage has expanded significantly in recent years
  *Rice* included in the definition of "grains" in the GTC from 1 July 2009
  *Oilseeds* formally included from 1 July 2013
- Consultation on policy developments

For further information:

www.igc.int

#### **Food Assistance Convention (FAC)**

 Its objectives are to save lives, reduced hunger, improve food security and improve the nutritional status of the most vulnerable populations by:
 For further information: www.foodassistanceconvention.org

#### **Agricultural Market Information System (AMIS)**

The IGC is a member of the Secretariat of AMIS, a G20 initiative established in 2011 at the request of Agriculture Ministers
 For further information: www.amis-outlook.org

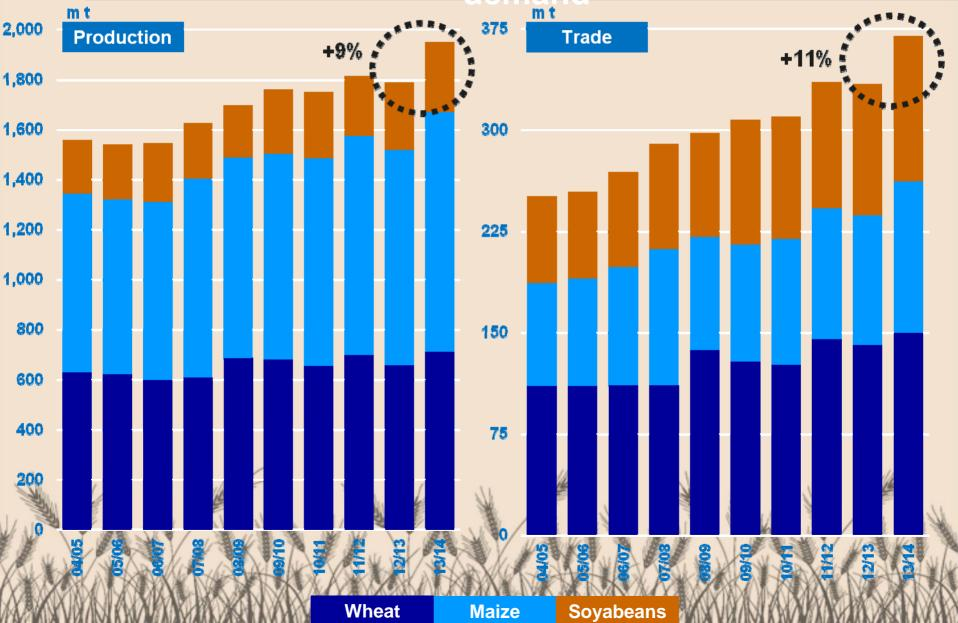


#### **Today's presentation**



### Grains & oilseeds: Record production, record

demand

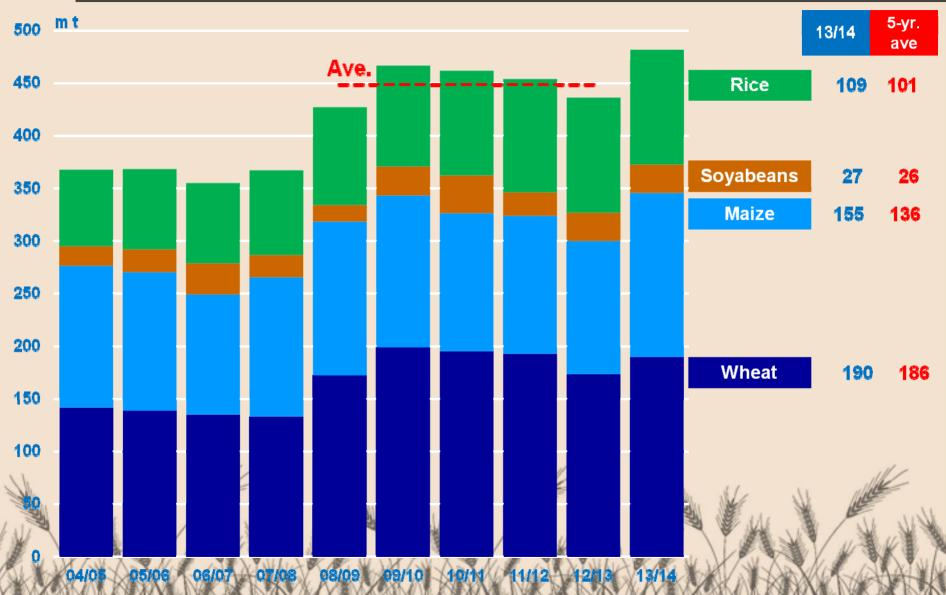


Y IL AVAN UN

W # 10 #/1



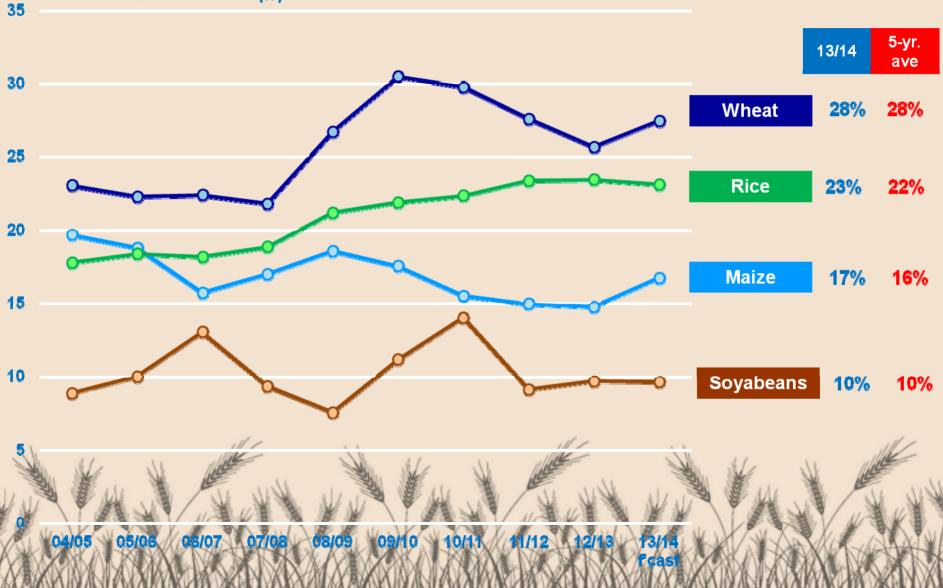
### Some rebuilding of grains & oilseeds stocks





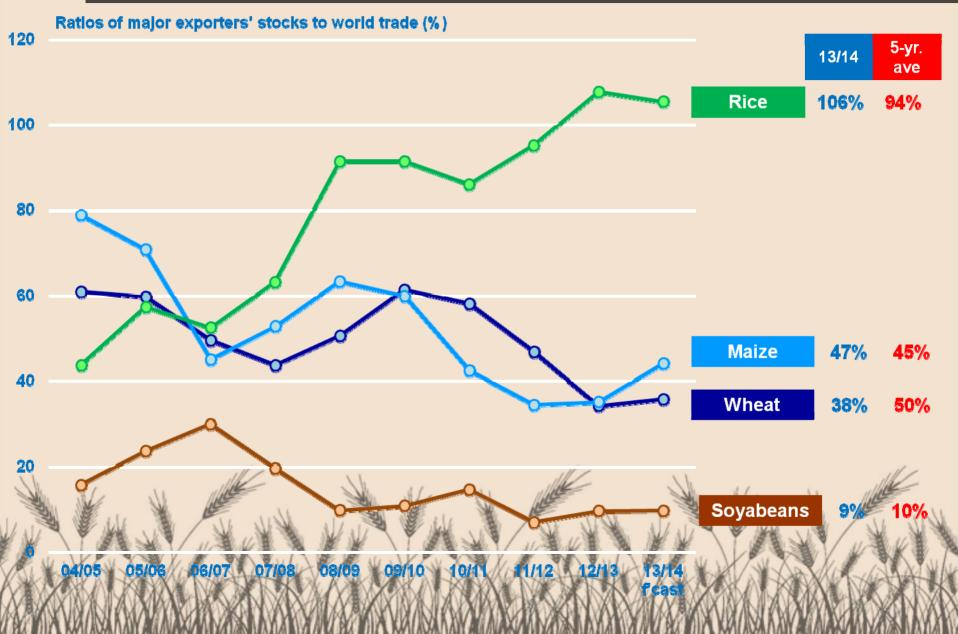
# World stocks-to-use ratios are broadly in line with recent averages

World stocks-to-use ratios (%)

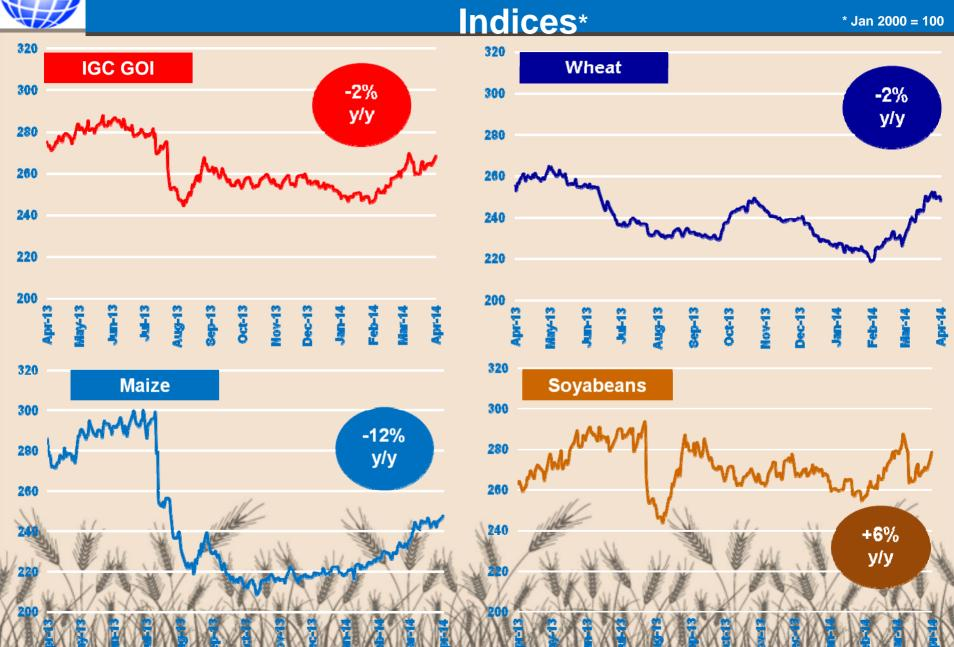




# Ratios of major exporters' stocks to world trade show somewhat tighter grain & oilseed markets, but rice comfortable

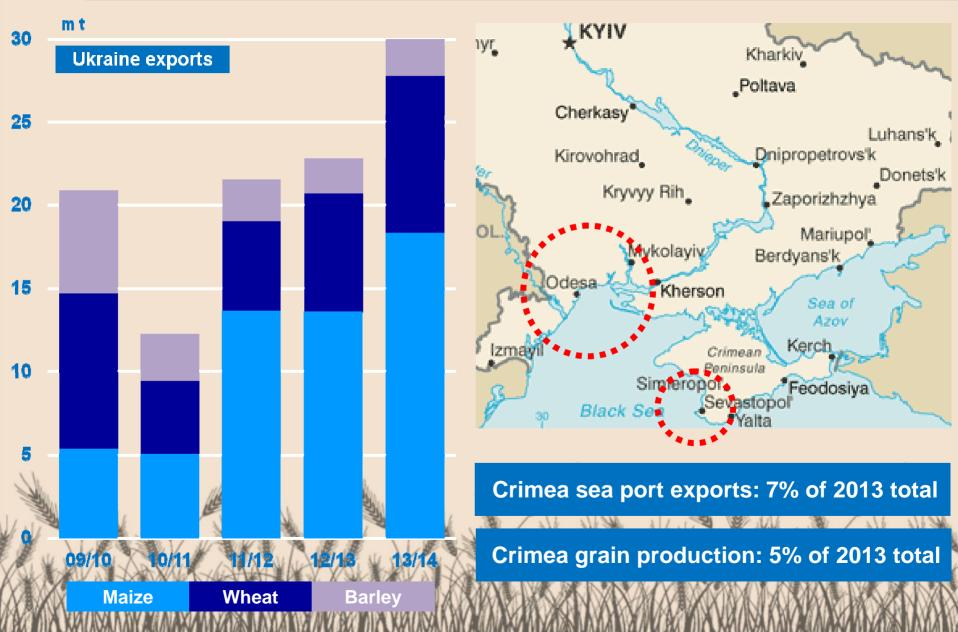


### IGC Grains and Oilseeds Index (GOI) & sub-





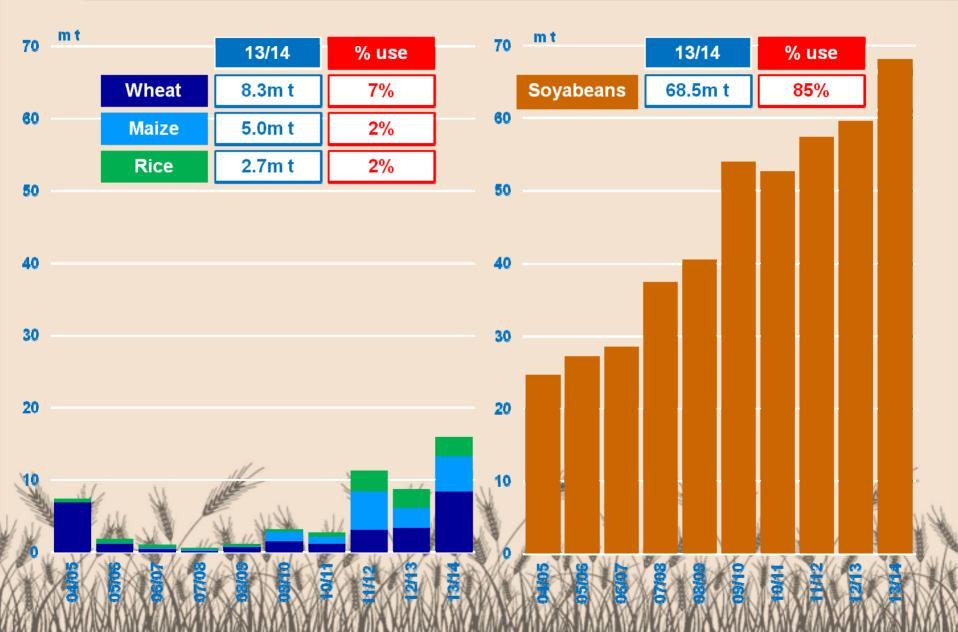
### Political tensions in the Black Sea region have contributed to recent price gains







#### China's grain & rice imports significantly higher in 2013/14, but still tiny compared to soyabeans





## **Initial forecasts for 2014/15**



## A further rebuilding of stocks next year?

m t

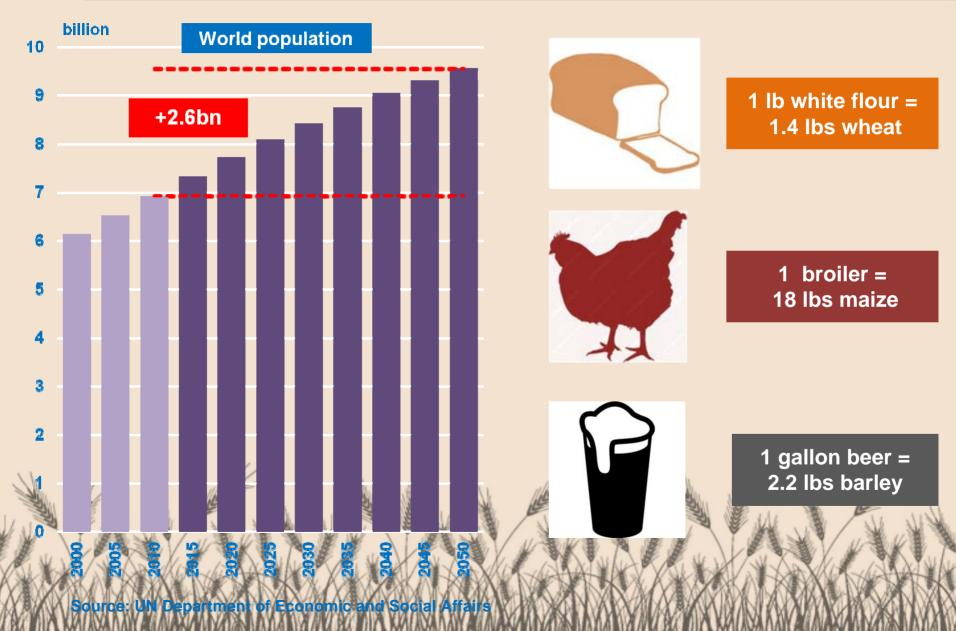
Wheat and Coarse Grains	2012/13 (est.)	2013/14 (f'cast)	2014/15 (proj.)	y/y change
Opening Stocks	362	335	388	+16%
Production	1,790	1,967	1,949	-1%
TOTAL SUPPLY	2,152	2,302	2,337	+2%
TOTAL USE	1,817	1,914	1,935	+1%
Of which: Feed	773	830	843	+2%
Industrial	300	316	320	+1%
Food	635	646	652	+1%
Closing Stocks	335	388	402	+4%
Major exporters	96	128	146	+14%
Trade (Jul/Jun)	265	290	283	-2%



## The medium term outlook

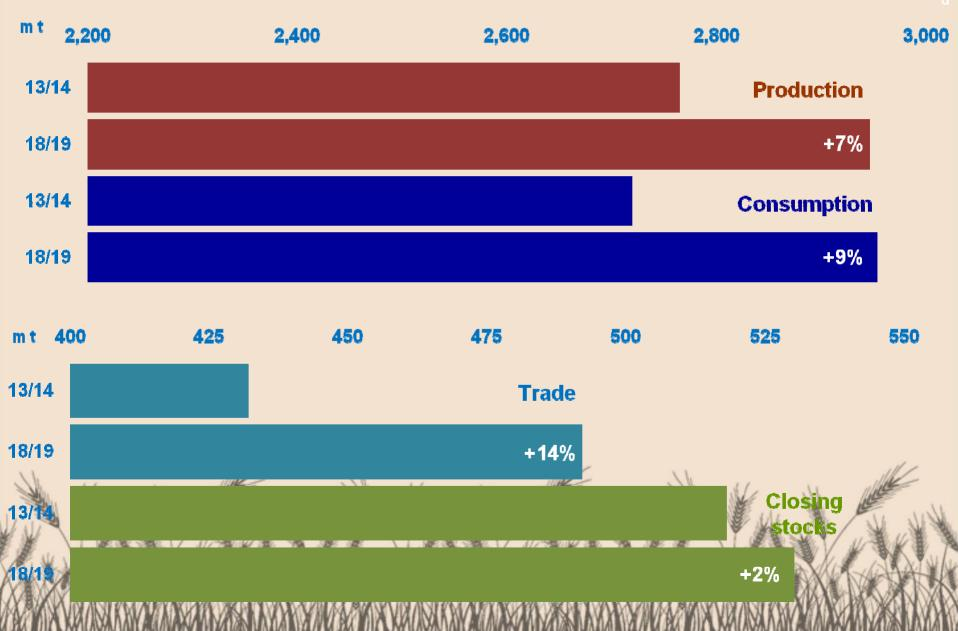


Increased population, rising incomes and changing tastes will continue to lift consumption





# Grains, oilseeds\* & rice to 2018/19: Production and consumption to be closely matched <sub>\*Soyabeans/rapesee</sub>



Thank you for your attention nkemp@igc.int