#### Intergovernmental Working Group of Experts on International Standards of Accounting and Reporting (ISAR)

**29th SESSION** 31 October – 2 November 2012 Room XIX, Palais des Nations, Geneva

> Friday, 2 November 2012 Morning Session

#### **Sustainability Reporting**

Presented by

Tamara Hardegger Product Manager ESG (ASSET4), Thomson Reuters, UK

This material has been reproduced in the language and form as it was provided. The views expressed are those of the author and do not necessarily reflect the views of UNCTAD.



# **ESG DATA : PROGRESS & GAPS**

Tamara Hardegger ESG Data, Thomson Reuters







#### USD 12.7 billion revenues (2011)



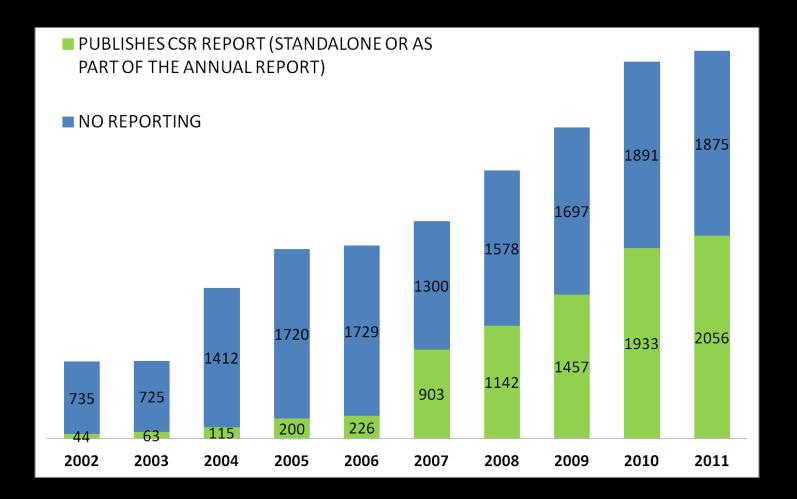
We aggregate and distribute the data, so that others can spend more time on the analysis.



# Acquired ESG provider, ASSET4 in 609900 individual ESG data points collected 4000 listed companies covered Up to 9 years of historical data available Accessible to 40'000 users worldwide

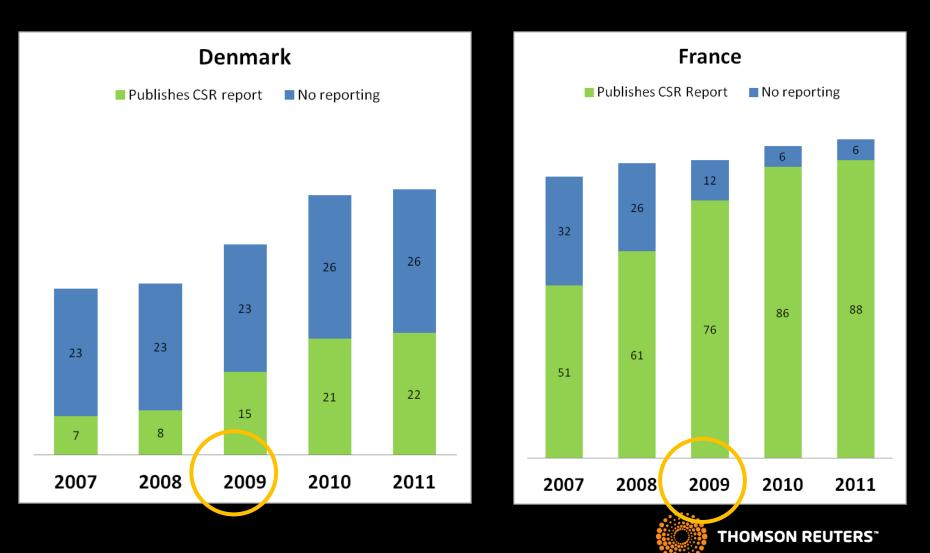


# ESG reporting : crisis resistant

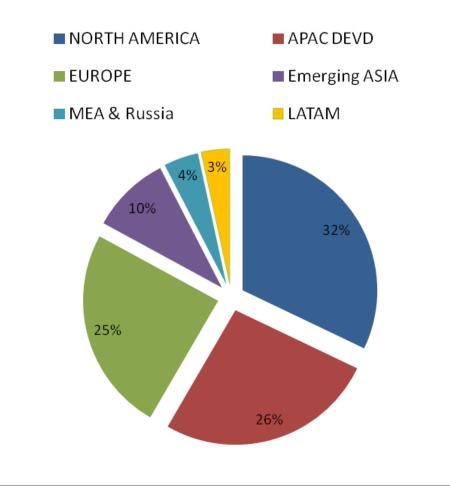




# **Regulation matters**



#### REGIONAL BREAKDOWN OF OUR COVERAGE





### EUROPE

	1.8	N/A	28	1.6E+08	381000	N/A		43513350	3	100	10
	0.26	59593	33	6084000	7372	N/A		90892000	3	100	10
	1.16	14586	36	19400000	65741	N/A		74000000	3		10
N/A		N/A	N/A	47600000	272044	N/A		75000000	4	66.67	10
N/A		8167	35	13372000	41930	N/A		N/A	2	100	N/A
N/A		11754	23	14821200	41412	N/A		41000000	1	100	10
	0.45	11417	25	9.6E+08	6180000	N/A		57078000	1	100	10
	0.36	N/A	17.6	2.38E+08	7400000	N/A		82551000	3	100	10
	1.3	N/A	23	5.69E+08	4600000	N/A		20400000	3	75	10
N/A		14535	45	18865689	75664	N/A		13900000	4	60	7
N/A		N/A	42	24140000	101850	N/A		38139000	1	80	10
N/A		N/A	32	9012656	35541	N/A		30469835	1	100	10
	0.36	N/A	17.6	2.38E+08	7400000	N/A		82551000	3	100	10
N/A		5191	18.7	3096000	14523		77	33893600	5	50	
N/A		52600	14.6	24721000	126300	N/A		N/A	5	50	5 5
	5.59	15481	62	3133174	4089	N/A		1.19E+08	3	100	66.6
	0.73	5391	18.18	N/A	5109941	N/A		31748000	3	100	10
	1.9	2614	31	2.39E+08	1434735	N/A		58407000	2	100	7
N/A		N/A	N/A	3230000	2287	N/A		17054000	5	83.33	83.3
N/A		N/A	58	2687803	7101	N/A		57700000	4	50	5
N/A		27346	32.7	5252345	30271.6		88.2	92589000	3	100	10
N/A		7528	16.2	2.13E+08	2092000	N/A		31300000	5	N/A	N/A
	3.4	3093		2187000	4135	N/A		45000000	1	N/A	10
	0.49	N/A	10	1.03E+08	750700	N/A		46000000	3	100	10
	1.9	N/A	27	11647000	59630	N/A		21636952	3	100	10
N/A		10937	36.1	84950000	423000	N/A		11811000	4	N/A	N/A
	1.85	N/A	14	5.16E+08	2750000	N/A		N/A	1	100	10
N/A		N/A	27	24000	114490	N/A		55881308	3	100	7
	1.1	3599	14.64	2.86E+08	1980000	N/A		54435525	3	100	10
N/A		34574	45.2	7023600	8299	N/A		N/A	3	100	10
	4.15	151753	19.1	25946818	111516.		71.3	32145874	5	80	66.6
N/A		10300	29.8	8128350	41000	N/A		35984000	1	100	10
N/A		2754	22	1641600	1064		74.5	71086000	3	100	10
N/A		N/A	27	33180000	124000	N/A		29000000	1	100	10
N/A		N/A	10.1	72745200	457902			N/A	4		N/A
N/A		21005		3124973	7015		52	N/A	5	66.66	6 7
N/A		14312	22.6	N/A	1.57E+0	N/A		59188987	4	80	
N/A		8931	36.1	2977200	2523	N/A		77181097	1	100	10
	14.4	11161	10.7	38160000	101000	N/A		N/A	N/A	N/A	5
N/A		N/A	72	N/A	1918	N/A		1.36E+08	1		66.6
N/A		N/A	22.7	29149337	39115	N/A		N/A	5		N/A
N/A		N/A	27	33180000	124000	N/A		29000000	1	100	10
	3.5	1389	11.8	16378888	45082	N/A		27300000	4		N/A
N/A		4593	14	1.21E+08	1526868	N/A		31000000	3	100	10
	1.05		42.9	3081300	5717	N/A		21142000	1	83.33	10
N/A		N/A	12.5	74520000	1.41E+0	N/A		17562180	5		N/A
	0.55	25108	22	5515200	5113	N/A		62029000	3	75	10
N/A		19114	19	2991236	996		75.86	24469000	3	100	10
	1.05		N/A	3430000	10481	N/A		34000000	3	75	10
	3.2	5500	22	1.03E+08	921200	N/A		52876366	3	100	10

Social, Env Eco, Gov

### **NORTH AMERICA**

N/A	N	/A		N/A		N/A	N/A	N/A	N/A	3	75	10
N/A	N	/A		N/A		2091241	N/A	N/A	N/A	1	100	10
	0.38		3500	N/A		1.55E+09	1.29E+08	N/A	N/A	1	100	10
N/A	N	/A			41.1	N/A	5922051	N/A	N/A	1	100	10
N/A	N	/A		N/A		9314993	47383	N/A	N/A	1	100	10
N/A	N	/A		N/A		50822043	2180000	N/A	N/A	1	100	10
	0.65 N	/A			24.6	22815102	535387	N/A	N/A	1	100	10
	0.2 N	/A			12.4	7.6E+08	61346995	N/A	N/A	1	100	10
N/A	N	/A			39	64983878	1007201	N/A	N/A	1	100	10
N/A	N	/A			45.7	13303000	329669	N/A	N/A	1	100	10
	1.6 N	/A		N/A		N/A	1460000	N/A	N/A	1	100	10
N/A	N	/A			42.3	73998000	2906000	N/A	N/A	1	100	10
N/A	N	/A			48	11513516	105454	N/A	N/A	1	100	10
N/A	N	/A		N/A		N/A	29563	N/A	N/A	1	100	10
	20.5 N	/A			27	58800000	2113413	N/A	N/A	1	100	10
N/A	N	/A			53.6	9352406	92227		67 N/A	1	100	10
N/A	N			N/A		999448	10517	٧/A	N/A	1	100	10
	0.85 N	/A		N/A		N/A	373641	N/A	N/A	1	100	10
	1.5	1	2740	N/A		27642465	1135597	N/A	N/A	1	100	10
	4.15 N			N/A		N/A	581272	٧/A	N/A	1	100	10
N/A	N	/A		N/A		N/A	N/A	٧/A	N/A	1	100	10
	0.6		5200		17.83	19152000	885416		93 N/A	1	100	10
N/A	N	/A		N/A		N/A	N/A	٧/A	N/A	1	100	10
N/A	N	/A			44	8312580	36750.52	W/A	N/A	1	100	10
	5.94 N	/A		N/A		74358000	4006160	W/A	N/A	1	100	10
	1.5 <mark>N</mark>				45	20240000	834000	N/A	N/A	1	100	10
		/A		N/A		1701942	63301	N/A	N/A	1	100	10
N/A	N				- 33	13318867	110005	N/A	N/A	1	100	10
	1.5 N			N/A		N/A	1761333	N/A	N/A	1	100	10
	0.15		4581		15.5	5864400	60382	N/A	N/A	1	100	10
N/A				N/A		N/A	268091	N/A	N/A	1	100	10
N/A					44	6591600	661493	N/A	N/A	1	100	10
N/A					50.7	N/A	N/A	N/A	N/A	3	100	10
N/A					46	2776637	N/A	N/A	N/A	1	100	10
N/A	N				41.2		N/A	N/A	N/A	1	100	10
N/A			3243		46.57	2692872	42464	N/A	N/A	1	100	10
N/A		/A		N/A		N/A	N/A	N/A	N/A	3	100	10
N/A	N			N/A		N/A	856354	N/A	N/A	1	100	10
	0.35 N					8.91E+08	59400000	N/A	N/A	1	100	10
N/A		/A			35.5	4142760	127000	N/A	N/A	1	100	10
N/A				N/A		N/A	12200000	N/A	N/A	1	100	10
N/A					32		279395	N/A	N/A	1	100	10
N/A	N			N/A		N/A	15079	N/A	N/A	3	100	10
	1.81 N			N/A		1442740	15027	N/A	N/A	1	100	10
N/A				N/A		N/A	35313.09	N/A	N/A	1	100	10
N/A	N	/A		N/A		N/A	45725	N/A	N/A	1	100	10
N/A			6701			28138694	3990000	WA.	N/A	1	100	10
N/A		/A				11935866	229384	WA.	N/A	1	100	10
N/A	N	/A			21	11816626	454521	WA.	N/A	3	100	10
N/A			3000	N/A		1.59E+08	11854279		92 N/A	1	100	10

Social, Env Eco, Gov





## SOUTH AFRICA



	0.6		43		21.4	1109210	265.8	N/A	4758086	3	N/A	N/A	
N/A	P	Į/A		N/A		N/A	90053	N/A	N/A	2		0 N/A	
N/A		٧A		N/A		N/A	N/A	N/A	47518000	3	N/A		10
N/A		٧A		N/A		N/A	N/A	N/A	N/A	2	N/A	N/A	
N/A		Į/Α.		N/A		N/A	N/A	N/A	13028000	1	N/A	N/A	
N/A			3895		34.8	2307000	582	N/A	N/A	2	N/A	N/A	
N/A			424		35.34		N/A	N/A	4729000	2	N/A		10
N/A			214			69052			97.67 14880547	2	66.6		10
N/A	1	₩A.		N/A		N/A	N/A	N/A	N/A	2	N/A	_ N/A	
N/A			7787		47.3		3477.7	N/A	N/A	1		0	7
N/A		ΨA.		N/A		N/A	N/A	N/A	6382362	1	N/A		10
	0.62		464	N/A		1.69E+08	923366	N/A	N/A	2	N/A	_ N/A	
N/A			41822		15.55	27253210			99.83 N/A	2	2		10
N/A		VA.		N/A		N/A	N/A	N/A	N/A	2	N/A	N/A	
N/A		₩A.		N/A		N/A	N/A	N/A	N/A	N/A	N/A	N/A	
N/A		Į/Α.		N/A		N/A	1693	N/A	N/A	1	N/A	N/A	
	3.15		160			466045			78.7 N/A	3	N/A	N/A	
N/A			78		11.84		1811	N/A	N/A	3	N/A	N/A	
N/A		₩A.		N/A		N/A	N/A	N/A	N/A	2	N/A	N/A	
N/A	<u>_</u>	ΨA.		N/A		N/A	N/A	N/A	N/A	2	N/A	N/A	
N/A			197	N/A		N/A	N/A	N/A	12322000	2	10		10
N/A			13388		27			N/A	82283400	3	N/A	_N/A	
N/A			812		17.36			N/A	6267800	2	N/A		10
N/A	<u>_</u>	₽/A.		N/A		6323286		N/A	N/A	1	N/A		10
N/A			1183		11.58	439884		N/A	2097000	1		0	10
N/A		ΨA		N/A		N/A	N/A	N/A	N/A	1	N/A	N/A	
N/A		₫/A		N/A		N/A	N/A	N/A	14913000	2	N/A	N/A	
	7.58		1646			11317282		N/A	32865000	1	16.6		4
N/A			658		2.57	157491			74.5 N/A	2	N/A	N/A	
N/A			738	N/A		9373651			3265500		N/A	N/A	
	5.79		341			11642400		N/A	7860760	2	N/A	N/A	
N/A			834		8.16	796196			N/A	2	N/A	N/A	
	3.02		243	_		11345343			3150000		33.3		66.6
	1.59			N/A		1.28E+08		N/A	27312214	2	66.6		10
N/A		U/A		N/A		2813575		N/A	N/A	2		0	10
	2.3	4/A		N/A		N/A	N/A	N/A	N/A	1	66.6		10
N/A			2572		29	53911899			76.2 N/A	1	2		10
N/A			30			N/A	N/A	N/A	N/A	2	N/A	N/A	
N/A			380	N/A		N/A	N/A	N/A	11213646			0 N/A	
N/A		₩A.		N/A		15806128		N/A	18000000	1	N/A		10
N/A			6686		6.08	2213999		N/A	685332	1	2		10
N/A		₩A.		N/A		N/A	707504	N/A	N/A	2	N/A	N/A	
	3.85	ъA	242			37499428 30292158		N/A	N/A	1	IV/A	N/A 0	
N/A			313					N/A	14004000	2		U	10
	0	₩A.	007		25.7		N/A	N/A	12561000	1	N/A		10
N/A N/A			907		51.03	N/A N/A	N/A N/A	N/A	97 24219000	2	66.6		66.6
N/A N/A		σA	5656	N/A	51			NA	96 27714464	N/A 1		N/A N/A	
			2621			1450 N/A	41 89744	N/A	96 27714464 N/A	1 2			10
N/A N/A		J/A				N/A N/A	89744 N/A	N/A N/A			10 N/A	0	10
TWA.							THE R.	N/A	2995000	1			10







**Compensation Poli** 

Emission Redu n/ CO2 Emissions

Board Structu CEO-Chairman Separation

Board Structul Independent Board Members

Vision and Strat / Integrated Vision of ESG Ris

Vision and Strategy Peporting Scope

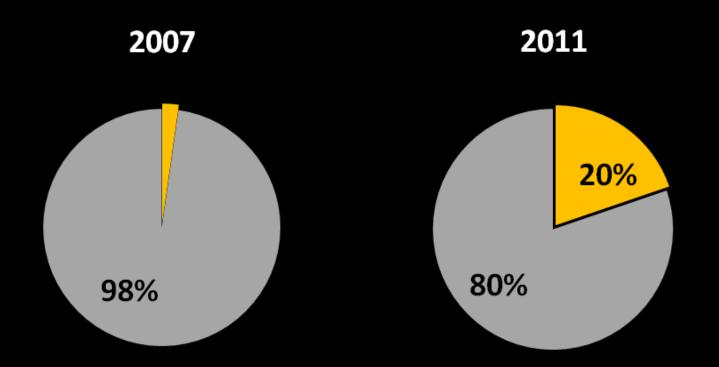
Emission Reduction/ Was eduction

Board Functions/ Audit Committee Indep

Shareholder Rights/ Shareholder Controversies



# Are ESG risks & opportunities discussed in the MD&A?







## GREATER INFORMATION VALUE FROM HARMONIZATION

