UNCTAD

Ad Hoc Expert Meeting on Assessing Port Performance

Room XVI Palais des Nations Geneva, Switzerland

12 December 2012

UNCTAD TrainForTrade Port Training Programme

by

Mark Assaf
Officer-in-Charge of the Human Resources Development
Section/TrainForTrade/KSTCD/DTL
UNCTAD

This expert paper is reproduced by the UNCTAD secretariat in the form and language in which it has been received. The views expressed are those of the author and do not necessarily reflect the view of the United Nations.

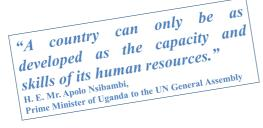


Mark Assaf



THE PORT TRAINING PROGRAMME MAIN GOAL

To support port communities of developing countries in their quest for efficient and competitive port management services to increase trade flows and foster economic development





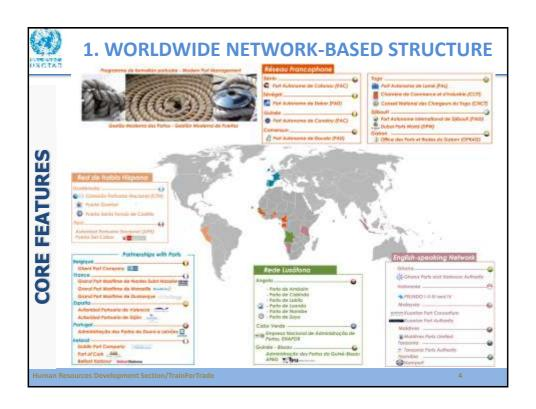
luman Resources Development Section/TrainForTrade



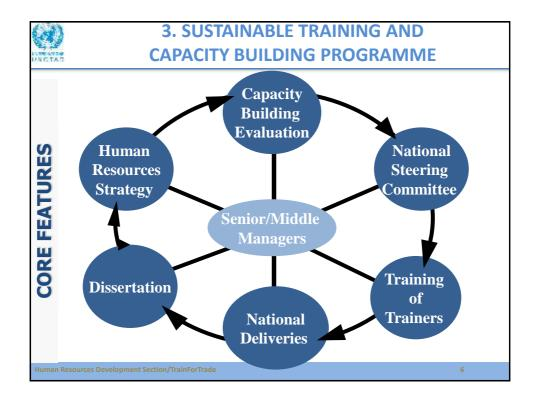
THE PORT TRAINING PROGRAMME CORE FEATURES

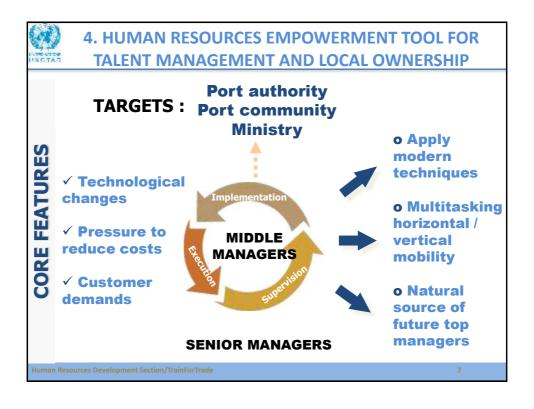
- 1. Worldwide Network-based structure
- 2. Public-Private-Partnership model
- 3. Sustainable training and capacity building programme
- 4. Human Resources empowerment tool for talent management and local ownership
- 5. Powerful scheme to induce value-added solutions in port communities
- 6. Robust methodology for knowledge sharing and ICT advancement
- 7. High-end course on "Modern Port Management"

Human Resources Development Section/TrainForTrade

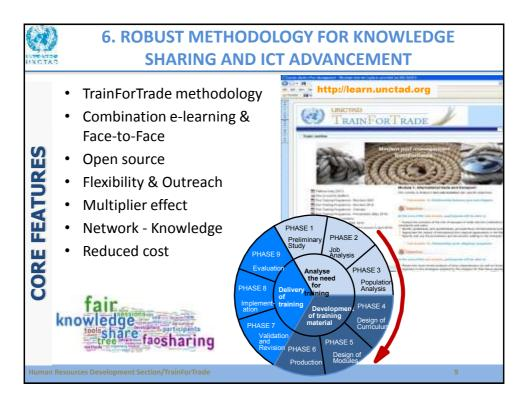


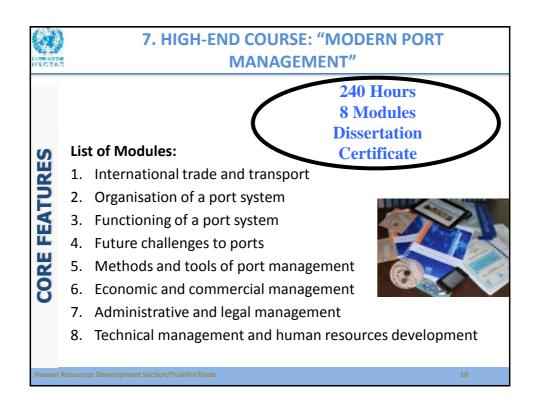












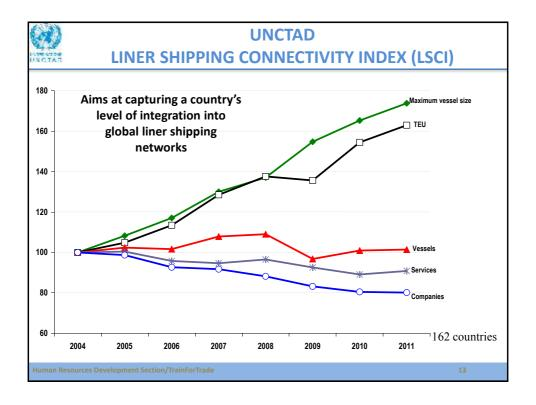
133	EVENTS	SENIOR MANAGERS	COUNTRIES	MIDDLE MANAGERS	CYCLES	CERTIFIED
	PTP-FRE					
	Modules 1-8	109	Bénin	130	7	107
NOTAD	Pedagogic Workshop	125	Cameroun	165	8	150
	E-learning Workshop	130	Comores	5	1*	5
	Total	364	Djibouti	24	1	15
			Gabon	70	4	65
_			Guinée	75	5	63
5			Sénégal	112	8	107
9			Togo	74	5	75
<u> </u>			Tunisie	25	2	21
<u>-</u>			Cambodia	52	3	45
5			Total	732	43	653
RESULTS AND IMPACT	PTP-ENG		·			
\circ	Modules 1-8	92	Ghana	49	2	15
3	Pedagogic Workshop	14	Indonesia	47	2	24
4	E-learning Workshop	28	Malaysia	24	1	1
ব	Total	134	Maldives	37	2	10
LA.			Namibia	23	1	na
<u></u>			Tanzania	49	2	15
_			Total	229	10	65
\supset	PTP-SPA	1	•	,		•
S	Modules 1-8	28	Guatemala	38	2	24
ш	Pedagogic Workshop		Peru	48	2	31
~	Total	40	Total	86	4	55
	PTP-POR	•		•		
	Modules 1-8	49	Angola*	48	2	11
	Pedagogic Workshop		Cabo Verde/ Praia	36	2	34
	E-learning Workshop		Cabo Verde/ Mindelo	35	2	32
	Total	49	Total	119	6	77
luman Re	Grand Total	587		1166	63	850



INDICATORS FOR THE PORT TRAINING PROGRAMME?

- 1. Liner Shipping Connectivity Index (UNCTAD)
- 2. Global Competitiveness Index (WEF)
- 3. Logistics Performance Index (WB)
- 4. Ease of Doing Business Index (IFC WB)
- 5. Others...

Human Resources Development Section/TrainForTrade



Country	2004	2011	Rank 2011	Change 11/04 %	Country	2004	2011	Rank 2011	Change 11/04 %
China	100.00	152.06	1	52	Guatemala	12.28	20.88	58	70
Hong Kong (China)	94.42	115.27	2	22	Ghana	12.48	18.01	64	44
Singapore	81.87	105.02	3	28	Cote d'Ivoire	14.39	17.38	66	21
Germany	76.59	93.32	4	22	Togo	10.19	14.08	71	38
Netherlands	78.81	92.10	5	17	Benin	10.13	12.69	72	25
Korea, Rep.	68.68	92.02	6	34	Senegal	10.15	12.27	73	21
Malaysia	62.83	90.96	7	45	Namibia	6.28	12.02	74	91
Belgium	73.16	88.47	8	21	Tanzania	8.10	11.49	78	42
United Kingdom	81.69	87.46	9	7	Cameroon	10.46	11.40	79	g
United States	83.30	81.63	10	-2	Angola	9.67	11.27	80	17
Spain	54.44	76.58	11	41	Gabon	8.78	7.97	98	-6
France	67.34	71.84	12	7	Tunisia	8.76	6.33	105	-28
Sri Lanka	34.68	41.13	23	19	Guinea	6.13	6.21	106	1
Mexico	25.29	36.09	29	43	Ireland	8.78	5.94	109	-32
Indonesia	25.88	25.91	45	0	Cambodia	3.89	5.36	118	38
Peru	14.79	21.18	55	43	Cape Verde	1.90	4.24	126	123
Portugal	17.54	21.08	56	20	Guinea-Bissau	2.12	4.07	132	92
Djibouti	6.76	21.02	57	211	Maldives	4.15	1.62	159	-61



WEF: GLOBAL COMPETITIVENESS INDEX

Set of institutions, policies, and factors that determine the level of productivity of a country (12 pillars)

Factor-driven

- 1) Institutions
- 2) Infrastructure
- 3) Macroeconomic stability
- 4) Health and primary education

Innovation-driven

- 11) Business sophistication
- 12) Innovation

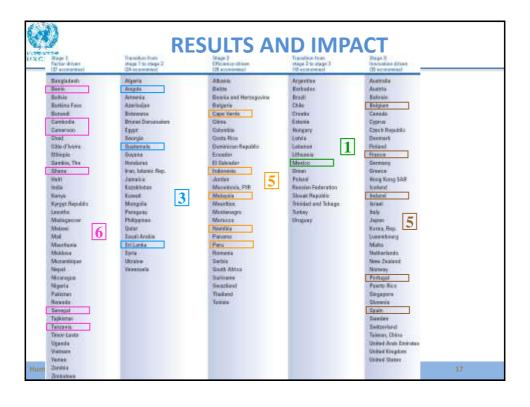
luman Resources Development Section/TrainForTrade

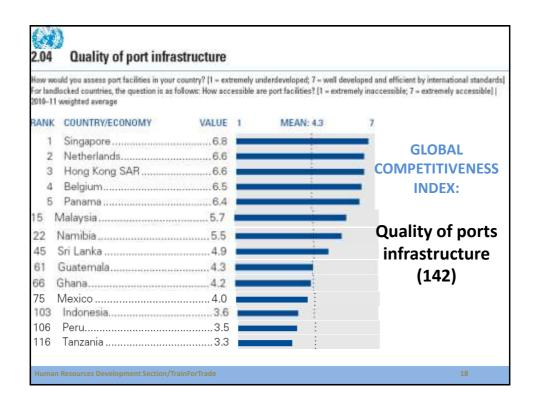
Efficiency-driven

- 5) Higher education and training
- 6) Goods market efficiency
- 7) Labor market efficiency
- 8) Financial market development
- 9) Technological readiness
- 10) Market size

Source: WEF – Global Competitiveness Report 2011-2012

	GCI 2011	-2012	GCI 2011— 2012 rank	001 2015 2011	
Country/Economy	Flank/142	Score	among 2010 countries	GCI 2010-2011 rank	
Switzerland		5.74	1	1	
Singapore	2	5,63	2	3	GLOBAL
Sweden	3	5.61	3	2	CONADETITIVENIECC
Finland	4	5.47	4	7	COMPETITIVENESS
United States	5	5,43	5	4	INDEX
Germany	6	5.41	6	5	INDEX
Netherlands	7	5.41	7	8	
Denmark	8	5.40	8	9	Best Performing
Japan	9	5.40	9	6	_
United Kingdom	10	5.39	10	12	Countries (142)
Malaysia	21	5.08	21	26	,
Indonesia	46	4.38	46	44	
Sri Lanka	52	4.33	52	62	
Mexico	58	4.29	58	66	
Peru	67	4.21	67	73	
Namibia	83	4.00	83	74	
Guatemala	84	4.00	84	78	
Ghana	114	3.65	113	114	
Tanzania	120	3.56	119	113	







IFC-WB: EASE OF DOING BUSINESS INDEX

Regulatory environment is more conducive to the starting and operation of a local firm (185 countries)

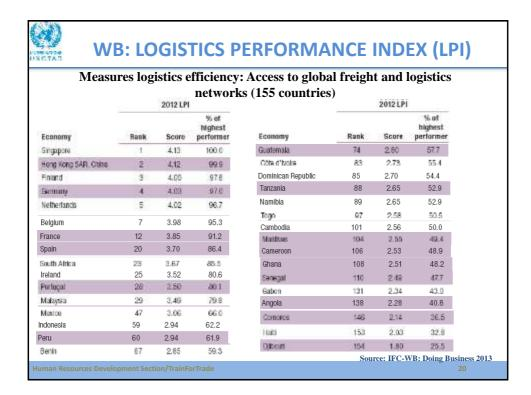
Economy	Ease of Doing Business Rank
Singapore	1
Hong Kong SAR, China	2
New Zealand	3
United States	4
Denmark	5
Malaysia	12
Ireland	15
Portugal	30
Belgium	33
France	34
South Africa	39
Peru	43
Spain	44
Mexico	48
Tunisia	50
Ghana	64
Sri Lanka	81
Namibia	87

Economy	Ease of Doing Business Rank
Guatemala	93
Maldives	95
Dominican Republic	116
Cape Verde	122
Indonesia	128
Cambodia	133
Tanzania	134
Philippines	138
Togo	156
Comoros	158
Cameroon	161
Senegal	166
Gabon	170
Djibouti	171
Angola	172
Benin	175
Côte d'Ivoire	177
Guinea	178
Guinea-Bissau	179

Source: IFC-WB: Doing Business 2013

19

numan Resources Development Section/ Hamroi Haue





WHAT ABOUT A PORT PERFORMANCE INDEX?

To be tested on UNCTAD PTP NETWORKS...

Human Resources Development Section/TrainForTrade





THANK YOU

Mark Assaf Officer-in-Charge HRD Section -TrainForTrade UNCTAD

Tel: + 41 22 917 5481 Fax: + 41 22 917 0050

E-mail: mark.assaf@unctad.org



Human Resources Development Section - TrainForTrade

Knowledge Sharing, Training and Capacity Development Branch

Division on Technology and Logistics

Email: trainfortrade@unctad.org



Trainfortrade



@Trainfortrade



Trainfortrade



Learn.unctad.org