

# Measuring e-commerce through postal trade

WORKING GROUP ON MEASURING E-COMMERCE AND THE DIGITAL ECONOMY

3 May 2021



The UPU's mission

"[...] to stimulate the lasting development of efficient and accessible universal postal services of quality in order to facilitate communication between the inhabitants of the world".

Preamble of the UPU Constitution



#### Through the International Bureau the UPU fulfils three functions

- It is a unique forum that builds consensus and convergence, bringing together governments, regulators, and other stakeholders from 192 countries with a view to sharing experiences and identifying multilateral solutions to global and regional challenges.
- It is a provider of affordable technical solutions that can support postal operators and other market players in their efforts to increase operational efficiency.
- It is a knowledge center capable of fostering capacity development and knowledge and information sharing, and of providing high-value added research and analytics to all stakeholders interested in using big data on 192 countries to seize the opportunities offered by global trends, such as the growth of e-commerce.

messages

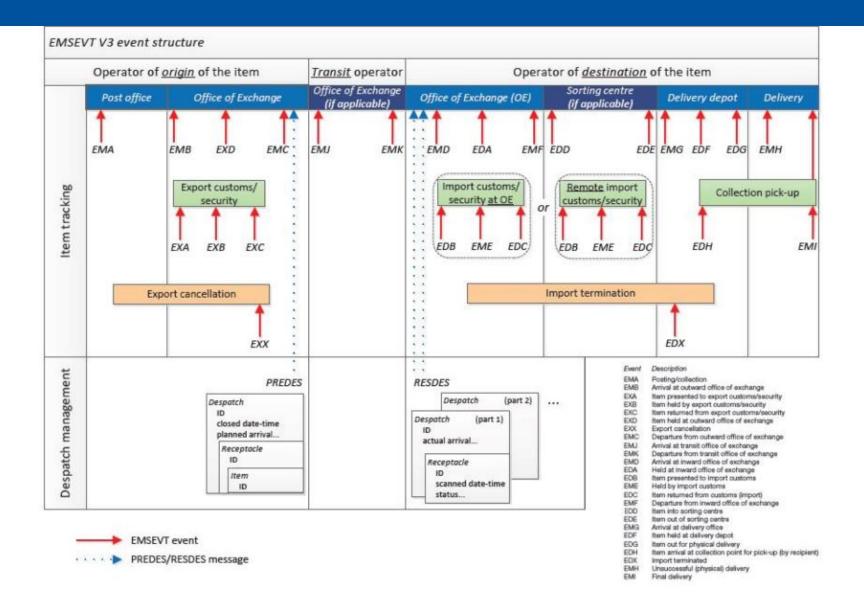


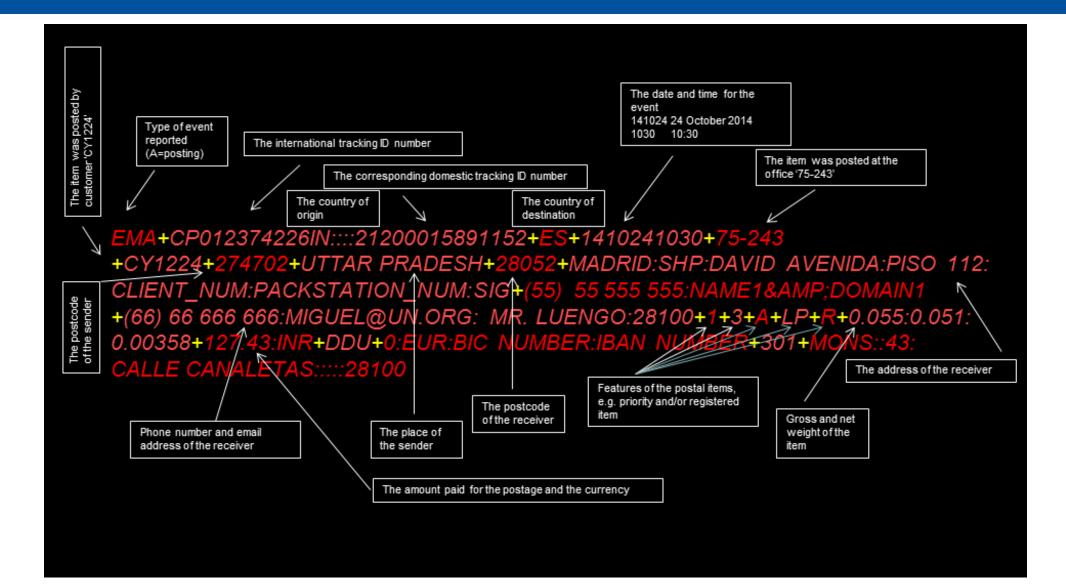
# The efforts in measuring e-commerce (domestic and international) are concentrated around:

- Postal statistics contain data from over 200 countries or territories and include approximately 100 indicators of postal development. The data is collected annually from all UPU member countries.
- High-frequency data extracted from EDI messages are sent between postal operators
  with operation information about mail items. They contain data on mail type, tonnage,
  nature of transaction, value of shipment, postage and delivery times.

These are proxies of physically delivered e-commerce purchases.

#### Example 1, the postal supply chain







### 2 - Measuring e-commerce

### Example 3, customs declarations

	UNIVERSAL POSTAL UNION	EAI	) Mob	ile App
1		EIECTIC iest way to prep velopment finar	are your Custo	
	on Info	0 0		
150	Herrico Additional info		Cu	eed up stoms clearance d distribution
	onto the provided Committee Committe			cilitate commerce
	D contraction	nest ?	pro	ntrol phibited and stricted goods
+	Covered by (2) § many Start a blank declaration	Q. Odder		prove oduct safety
Q invo	Decider None			
			Get IT ON Google Play	Download on the App Store
	est the EAD Mob ww.upu.int/eadapp	oile App		
	Contact your loca	l postal operator to	start using the a	рр

(De	esignated Operator)				С	USTOMS I	DECL	ARATION	1	CN23
Na	Name			Sender's customs reference	No. of item (barcode,		if any) May be opened offic		officially	
Bu	iness (if any)									See instructions
٠.	Address									on the back
Pos	stcode		]							
Co	Country									
Na	Name									
Bu	Business									
Ad	Address					Importer/addressee reference (if any) (tax code/VAT No./imp		AT No./impoi	ter code)	
Pos	Postcode Tel. No.				Ť	(optional) mporter/addressee fax/e-mail (if know n)				
Co	untry		Imp							
De	Detailed description of contents (1) Quantity (2)		Net w eight(in	kg) Value (5)	For commercial items only					
			(3)		1 4.45 (6)		HS tariff	number (7)	Country of origin of goods(8	
$\perp$										
$\vdash$										
$\vdash$										
				Total gross we	eight	Total value (6)	Postal c	harges/Fees(9)		
Ca	tegory of item (10)	Returned	-	Other (plea	se s	specify) :	Office of origin/Date of posting			
	Documents mments (11): (e. g.:goods substrictions)	Sale of goject to quara		hytosanitary inspec	tion	or other		that the particular		
	Licence (12)	Certifica	te (13)	Invoice (14	1)		contain a	any dangerous ar ation or by postal d sender's signatu	ticle or artic or customs	les prohibited
	(s). of licence(s)	No(s). of cer	. ,	No. of invoice	,					



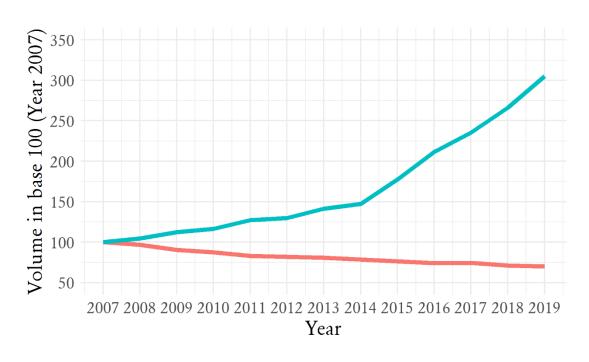
## Challenges remain in achieving full coverage, which differs across EDIs

- **Bilateral delivery times**, a proxy for trade costs, are accurately estimated (170 operators with an average of 69 partners).
- Cross-border postal tonnage and volumes are well known (170 operators with an average of 48 partners).
- The value of cross-border items is known only for some countries and territories (170 operators with an average of 25 partners). However, identifying HS-codes remains challenging.
- For now, the network covers **only designated postal operators**.

Useful links

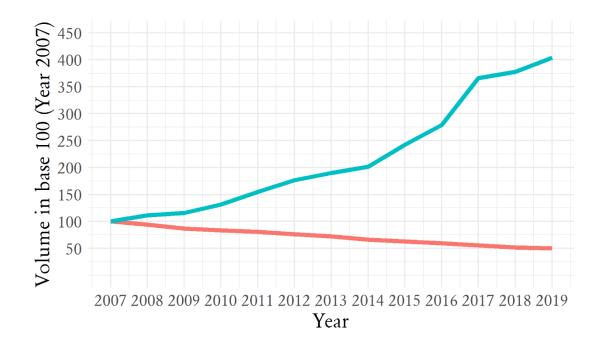


- Latest publications: <a href="https://www.upu.int/en/Universal-Postal-Union/Activities/Research-Publications">https://www.upu.int/en/Universal-Postal-Union/Activities/Research-Publications</a>
   Publications
- UPU standards: <a href="https://www.upu.int/en/Postal-Solutions/Programmes-Services/Standards">https://www.upu.int/en/Postal-Solutions/Programmes-Services/Standards</a>
- UPU postal statistics: <a href="https://www.upu.int/en/Universal-Postal-Union/Activities/Research-Publications/Postal-Statistics">https://www.upu.int/en/Universal-Postal-Union/Activities/Research-Publications/Postal-Statistics</a>
- UPU Monthly Postal Trade dashboard: <a href="https://marketplace.officialstatistics.org/upu-monthly-postal-trade">https://marketplace.officialstatistics.org/upu-monthly-postal-trade</a>



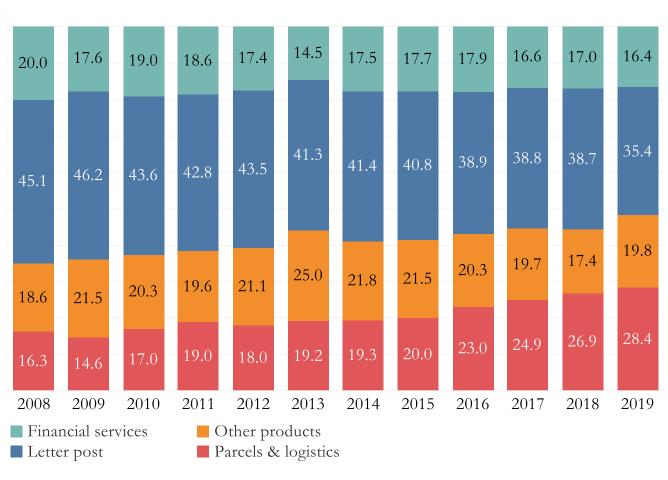
- Letter-post items, domestic service
- Parcel-post items, domestic service

Source: Global estimates based on UPU official statistics. Notes: Items normalized to 100 in 2007 to allow for trend comparison.



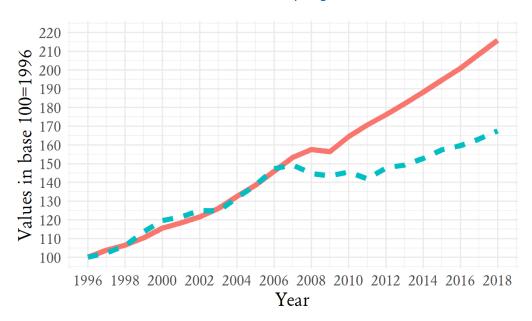
- Letter-post items, international
- Parcel-post items, international

Source: Global estimates based on UPU official statistics. Notes: Items normalized to 100 in 2007 to allow for trend comparison.



Source: UPU official statistics (2020).

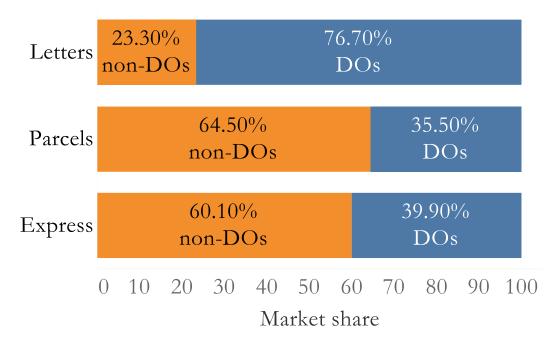
#### "Postal decoupling"



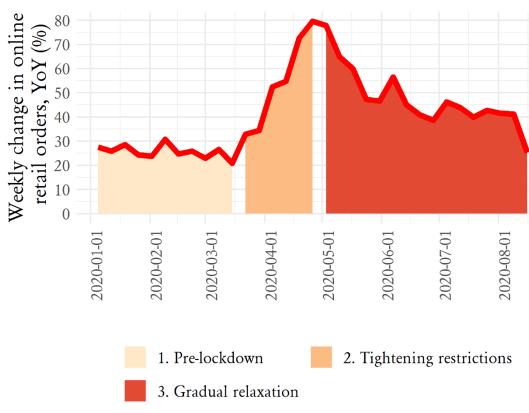
- **GDP, PPP** (base 100=1996)
- Postal operating revenues, PPP (base 100=1996)

Source: World Bank WDI and estimates based on UPU official statistics. Notes: Values normalized to 100 in 1996 to allow for trend comparison.

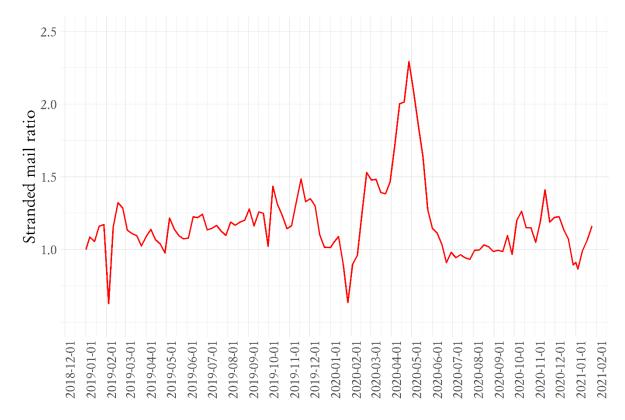
#### Evolving competitive arena



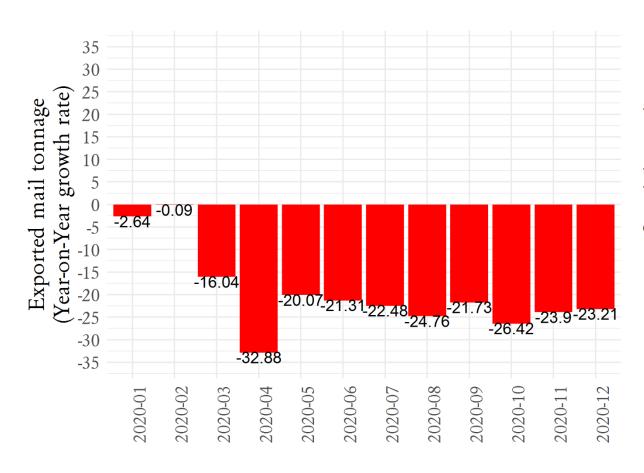
Source: global estimates based on UPU official statistics (2016-2018).



Source: Emarsys, COVID-19 Commerce Insight. Note: Simple average at the global level.

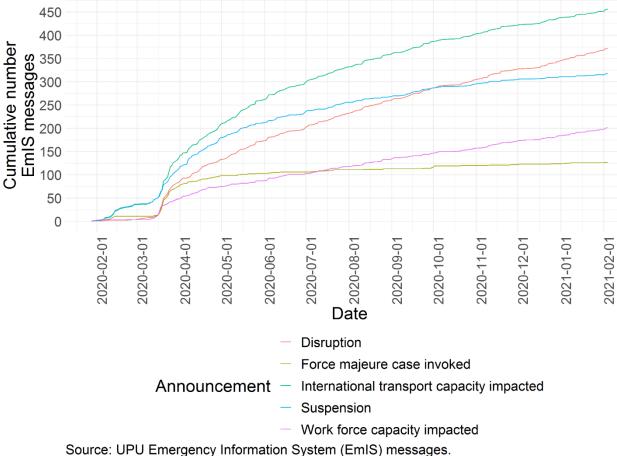


Source: UPU big-data platform, EMSEVT3 messages. Notes: Weekly ratio between announced despatch and reception of mail. Electronic Data Interchange (EDI) messages at the office of exchange level.



Source: UPU big-data platform.

Notes: Global monthly tonnage of letters, parcels and express mail.





# THANK YOU!