# Mauritania



Area ('000 km²): 1 0	25.5
Population (millions): 2001 2	.6
Capital city: Noua	kchott
Official language: Ara	abic
Currency: Oug	uiya
Exchange rate (period average): 2001 UM25	6.6=\$1
GDP in current prices (millions of dollars): 2000 93	4.9
Exports of goods and services (millions of dollars): 1999 36	9.5
Imports of goods and services (millions of dollars): 1999 47	1.0
Official development assistance (millions of dollars): 2000 82	2.5
External debt (millions of dollars): 2000 2.5	500

# Inward FDI: geographical breakdown, by source

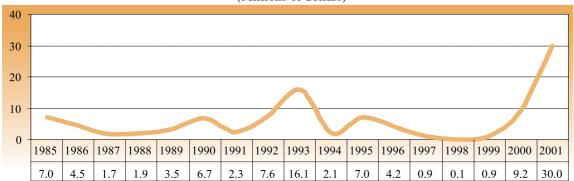
(Millions of dollars)

Region/economy	Inflows	Year	Inward stock	Year
Developed economies				
Belgium/Luxembourg	1.1	1999		
France	1.1	1999		
Japan			13.1 <sup>a</sup>	2000
Portugal	1.2	1994		
United States	-5.0	1990	-3.0	1990
Developing economies				
China	1.7 <sup>b</sup>	1995	1.7 <sup>b</sup>	1995

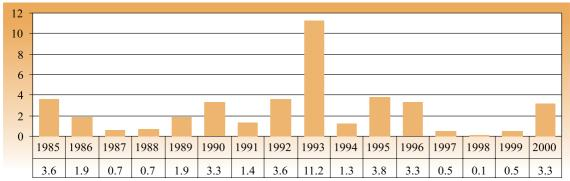
a Approval/notified data.

## **FDI inflows, 1985-2001**

(Millions of dollars)

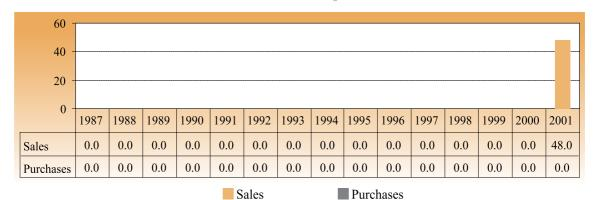


FDI inflows as a percentage of gross fixed capital formation, 1985-2000



b Approval data.

#### Cross-border M&As, sales and purchases, 1987-2001



#### Largest cross-border M&A deals, 1987-2001

Acquired company	Industry	Acquiring company	Home economy	Value (\$ million)	Year
Morocco Telecom <sup>a</sup>	Telephone communications,				
	except radiotelephone	Morocco Telecom	Morocco	48.0	2001
Offshore Oil Blocks 3-5	Oil and gas; petroleum refining	British-Borneo			
		Petroleum Syndi	United Kingdom		1998
Offshore Oil Blocks 3-5	Oil and gas; petroleum refining	Woodside Petroleum Ltd.	Australia		1998
Air Mauritania	Air Transportation and Shipping	Ballouhey	France		2000
Air Mauritania <sup>a</sup>	Air Transportation and Shipping		Côte d'Ivoire		2000

Privatization.

#### BITs, 1 January 2002

Economy	Date of signature
France Senegal	15 November 1967 9 January 1971

DTTs, 1 January 2002

Economy	Date of signature
Belgium/Luxembourg Burkina Faso Cameroon Germany Ghana Guinea Mauritius Romania Switzerland	23 November 1983 18 May 2001 18 May 2001 8 December 1982 18 May 2001 18 May 2001 18 May 2001 14 March 1988 9 September 1976
Tunisia	11 March 1986

## Largest foreign affiliates, 2001

Senegal

Company	Home economy	Industry	Sales (\$ million)	Employment	Year of establishment
Elf Oil Mauritanie S A	France	Petroleum products except bulk terminals		150	
Mauritel	Morocco			150	

# Other relevant information

- Membership of relevant international agreements as of June 2002: CREFAA, ICSID, MIGA, TRIMs, GATS, TRIPS
- Address and website of investment promotion agency: La direction de la promotion de l'investissement (Guichet unique); Ministère des affaires économiques et du développement privé B.P 238 Nouakchott - Mauritania; Tel./fax: (222) 529 0435
- Fortune Global 500 investors: Anglo American, Total Fina Elf.
- Member of WAIPA as of June 2002: Yes