# Zambia



Area ('000 km <sup>2</sup> ):		752.6
Population (millions):	2001	10.6
Capital city:		Lusaka
Official language:		English
Currency:		Zambia Kwacha
Exchange rate (period average):	2001	ZK3 743.49=\$1
GDP in current prices (millions of dollars):	2000	2 910.8
Exports of goods and services (millions of dollars):	1999	701.2
Imports of goods and services (millions of dollars):	1999	1 287.0
Official development assistance (millions of dollars):	2000	486.2
External debt (millions of dollars):	2000	5 730

# Inward FDI: geographical breakdown, by source

(Millions of dollars)

Region/economy	Inflows	Year	Inward stock	Year
Developed economies				
Belgium/Luxembourg	-1.8	1998		
France	0.3	1997		
Germany			4.5	1988
Japan	3.3 a	2001	146.4 a	2001
United Kingdom	16.0	1988	64.1	1994
United States	8.0	2000	48.0	2000
Developing economies				
Afghanistan	1.8	1999		
China	1.1 <sup>b</sup>	1995	4.3 <sup>b</sup>	1995

a Approval/notified data. Approval data.

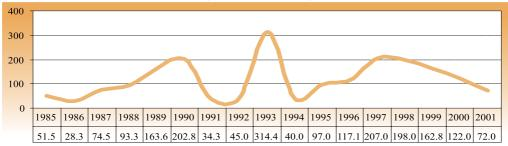
# Inward FDI: industrial breakdown

(Millions of dollars)

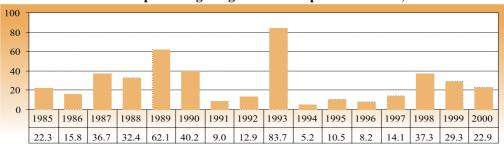
Sector/industry	Inflows	Year	Inward stock	Year
Total	194.2	1995		
Primary	52.7	1995		
Agriculture, hunting, forestr	y 51.3	1995		
and fishing	•			
Mining, quarrying and	1.4	1995		
petroleum				
Secondary	99.7	1995		
Tertiary	41.8	1995		
Construction	4.4	1995		
Transport, storage and	12.5	1995		
communications				
Other services	24.9	1995		

# FDI inflows, 1985-2001

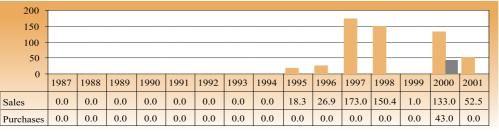
(Millions of dollars)



# FDI inflows as a percentage of gross fixed capital formation, 1985-2000



# Cross-border M&As, sales and purchases, 1987-2001 (Millions of dollars)



Sales Purchases

#### Largest cross-border M&A deals, 1987-2001

Acquired company	Industry	Acquiring company	Home economy	Value (\$ million)	Year
Evander Gold Mines Ltd.	Mining	Harmony Gold Mining Co Ltd.	South Africa	96.4	1998
ZCCM-Konkola, Nkana, Nchanga, Nam a	Mining	Zambia	Zambia	90.0	2000
Zambia Oxygen (Zambia) a	Business services	African Oxygen Ltd.	South Africa	60.0	1997
Cyprus Amax Kansanshi Holdings	Gold ores	First Quantum Minerals Ltd	Canada b	52.5	2001
Zambia-Chambishi Cobalt a	Mining	Anglovaal Ltd.	South Africa	50.0	1998
Zambia Consolidated-Elec a	Electronic & electrical equipment	Copperbelt Energy Consortium	United Kingdom	50.0	1997
ZCCM-Nkana, Mufulira Mines a	Mining	Mopani Copper Investments	Switzerland c	43.0	2001
Zambia Consolidated Copper a	Mining	Cyprus Amax Minerals Co.	United States	28.0	1997
Zambia Consolidated Copper-Chibuluma	Mining	Investor Group	South Africa	17.5	1997
Maamba Collieries Ltd. (Zambia) a	Wholesale trade-durable goods	Benicon Mining(Pty) Ltd.	South Africa	17.5	1997
Zambia Sugar Co. (Zambia) a	Food and kindred products	Tate and Lyle PLC	United Kingdom	14.5	1995
National Milling Co. (Zambia) a	Investment and commodity				
	firms, dealers, exchanges	Investor Group	Namibia	11.0	1996
Northern Breweries (Zambia) a	Food and kindred products	Lonrho Zambia (Lonrho PLC)	United Kingdom d	9.0	1996
Lintco-Ginning Operations (2) a	Agriculture, forestry & fishing	Lonrho Zambia (Lonrho PLC)	United Kingdom d	6.0	1996
Refined Oil Products (Zambia) a	Oil and gas; petroleum refining	Unilever PLC	United Kingdom	3.8	1995
Zambia Venture Capital Fund	Investment and commodity		8		
•	firms, dealers, exchanges	African Development Bank	Supranational	2.0	1998
Scaw Ltd. <sup>a</sup>	Metal and metal products	BK Engineering and Casting Ltd.	India	2.0	1998
Khal-Amazi Ltd.	Agriculture, forestry & fishing	Plantation and General Invest	United Kingdom	1.0	1999
Agip (Zambia) Ltd. (Zambia) a	Oil and gas; petroleum refining	Agip Petroli International BV	Netherlands	0.9	1996
Central Breweries a	Food and kindred products	Zamanglo Industrial Core Ltd.	South Africa		1994
International Cartons, Package Ltd.	Business services	Nampak Ltd.	South Africa		1993
Kafironda Ltd. (Zambia) a	Chemicals and allied products	AECI Explosives	South Africa		1997
Lusaka Breweries (Zambia) a	Food and kindred products	South African Breweries Ltd.	South Africa		1994
Metal Fabricators of Zambia a	Machinery	Phelps Dodge Outokumpu Copper	United States e		1996
Northern Breweries (Lonrho)	Food and kindred products	Central African Holdings	Uganda <sup>d</sup>		1997
Zambia Consolidated-Chambeshi a	Mining	Binani Zinc Ltd.	India		1997
Zambia Sugar Co. (Zambia) a	Food and kindred products	Commonwealth Development Corp	South Africa		1995
ZCCM-Technical Service Ctre a	•	Alfred H Knight Holdings Ltd	United Kingdom		1999
Holiday Inn, Lusaka	Hotels and Casinos	Southern Sun	South Africa		2000
Zambia Skyways	Air Transportation and Shipping	South African Airways Ltd	South Africa		2000
Agip(Zambia)-Refining & Mkting	Petroleum refining	Total Fina Elf SA	France		2001
Lusemfwa Hydro Power Company	Electric services	Eskom Enterprises	South Africa		2001

Privatization.

b The ultimate parent company in United States.

c The immediate home economy is Zambia.

The immediate home economy is Finland.

#### BITs, 1 January 2002

Economy	Date of signature
Belgium/Luxembourg	18 May 2001
China	21 June 1996
Germany	10 December 1966
Ghana	18 May 2001
Switzerland	3 August 1994

# DTTs, 1 January 2002

Economy         Date of signature           Canada         16 February 1984           Denmark         13 September 1973           Finland         3 November 1978           France         5 November 1963           Germany         13 May 1973           India         5 June 1981           Ireland         29 March 1971           Italy         27 October 1972           Japan         19 February 1970           Kenya         27 August 1968           Netherlands         19 December 1977           Norway         14 July 1971           Poland         19 May 1995           South Africa         22 May 1956           Sweden         18 March 1974           Switzerland         30 May 1961           Tanzania, United Republic of         2 March 1968           Uganda         24 August 1968	Economy	Date of signature
Denmark	zeonom,	
United Kingdom 22 March 1972	Denmark Finland France Germany India Ireland Italy Japan Kenya Netherlands Norway Poland South Africa Sweden Switzerland Tanzania, United Republic of Uganda	13 September 1973 3 November 1978 5 November 1963 13 May 1973 5 June 1981 29 March 1971 27 October 1972 19 February 1970 27 August 1968 19 December 1977 14 July 1971 19 May 1995 22 May 1956 18 March 1974 30 May 1961 2 March 1974 30 May 1961

# Largest foreign affiliates, 2001

Company	Home economy	Industry	Sales (\$ million)	Employment	Year of establishment
Dunlop Zambia Limited	United Kingdom	Tires and inner tubes	8 770.7	448	1964
Galaun Holdings Ltd.	India	Holding companies	8.4	100	1995
Colgate Palmolive (Zambia) Ltd.	United States	Manufacturing industries	6.4	150	
Turnpan (Zambia) Ltd.	United Kingdom	Construction and mining equipment	5.2	50	
Reckitt And Colman (Zambia) Ltd.	United Kingdom	Perfumes, cosmetics, toilet preparations	3.4	200	
Marunouchi Motors Ltd.	Japan	Distributive trade	3.4 a	80	1970
Kawambwa Tea Company (1996) Ltd.	United Kingdom	Forest nurseries	3.0	360	
Securicor (Zambia) Ltd.	United Kingdom	Detective/security services	1.0	2 300	
N E I Zambia Ltd.	United Kingdom	Electronic parts and equipment	0.2	165	
Austral Services Ltd.	United Kingdom	Tires and inner tubes	0.1	8	
Dimon Zambia Ltd.	United States	Tobacco farms	-	350	
Sandvik (Zambia) Ltd.	Sweden	Machine tools metal cutting	-	194	
Telecel Zambia Ltd	Vergin islands UK	Phone Communications	-	130	
Barclays Bank of Zambia Ltd.	United Kingdom	Commercial banks		1 557	
Chilanga Cement Plc	United Kingdom	Cement hydraulic		750	1994
Standard Chartered Bank Zambia Ltd.	United Kingdom	Banking		500	
National Breweries Plc	South Africa	Liquor Stores		400	
Toyota Zambia Ltd.	Japan	Motor vehicle parts		134	1963
Tamrock Zambia Ltd	Sweden	Industrial Supplies		110	
Cutlet Hammer (Zambia) Ltd.	United Kingdom			60	
Exide Zambia Ltd.	United Kingdom	Motor vehicle parts		45	
Gec Zambia Ltd.	United Kingdom	Household appliance stores		35	
Sandvik (Zambia) Ltd.	Sweden	Machine tools metal cutting		30	
Technical Trading And Manufacturing Ltd	United Kingdom	Industrial Furnaces & Ovens		25	
Avery Zambia Ltd.	United Kingdom	Electrical appliances		21	
E C Mining Ltd.	Japan	Industrial machinery and equipment		5	
A M I (Zambia) Ltd.	Belgium				
Achelis (Zambia) Ltd.	Germany				
Pfizer Ltd.	United States	Pharmaceutical preparations			
Kuehne & Nagel (Zambia) Ab	Switzerland				
Sgs Zambia Ltd	Switzerland		••		
Cyprus Amax Kansanshi Holdings	Canada		••		
Agip Zambia Ltd	Italy		••		••
Zeneca Pharma International	United Kingdom				••

a Data refer to 1999.

# Other relevant information

Membership of relevant international agreements as of June 2002: ICSID, MIGA, TRIMS, GATS, TRIPS

Address and website of investment promotion agency: Zambia Investment Centre Los Angeles Boulevard, P.O.Box 34580, 10101 Lusaka; Tel: (260-1) 25 52 40/3; Fax: (260-1) 25 21 50; www.zic.org.zm

Fortune Global 500 investors: Anglo American, Astrazeneca Plc, Eni S.p.A, NEC, Pfizer, Barclays, Mitsubishi, Toyota Tsusho.

Member of WAIPA as of June 2002: Yes