# Nepal



147.2 23.9 Kathmandu

Kathmandu Nepali Nepalese rupee NRs68.2=\$1 4,904.2 1,084.4 1,415.4 204.8 2,646

Area ('000 km <sup>2</sup> ):	
Population (millions):	2000
Capital city:	
Official language:	
Currency:	
Exchange rate (period average):	1999
GDP in current prices (millions of dollars):	1999
Exports of goods and services (millions of dollars):	1999
Imports of goods and services (millions of dollars):	1999
Official development assistance (millions of dollars):	1999
External debt (millions of dollars):	1998

#### Inward FDI: geographical breakdown, by source<sup>a</sup> (Millions of dollars)

Region/economy	Inflows	Year	Inward stock	Year
TOTAL WORLD	40.9	1997	194.3	1999
Developed economies	9.6	1997	77.0	1998
European Union	5.6	1997	14.1	1999
Austria	0.03	1997	0.4	1999
Belgium/Luxembourg			0.1	1999
Denmark			0.4	1999
France	0.1	1997	1.3	1999
Germany	0.3	1997	3.0	1999
Italy			2.4	1999
Netherlands	5.1	1997	5.7	1999
United Kingdom	0.1	1997	0.9	1999
Other Western Europe	e 2.2	1997	15.5	1999
Norway	2.0	1997	14.4	1999
Switzerland	0.2	1997	1.1	1999
North America	0.4	1997	35.1	
Canada	0.1	1997	0.1	1999
United States	0.3	1997	35.0	1999
Other developed econd	omies 1.4	1997	12.3	1999
Australia	0.1	1997	1.3	1999
Japan	1.3	1997	10.8	1999
New Zealand			0.2	1999
<b>Developing economies</b>	31.4	1997	117.3	1999
Latin America and				
the Caribbean			2.1	1999
Bermuda			1.7	1999
Panama			0.4	1999
Asia	31.4	1997	114.5	1999
Bangladesh	1.6	1997	1.4	1999
Bhutan			0.1	1999
China	3.1	1997	12.4	1999
Hong Kong, China			7.3	1999
India	25.4	1997	75.8	1999
Malaysia			0.1	1999
Pakistan	0.2	1997	1.5	1999
Philippines			0.7	1999
Republic of Korea	0.1	1997	7.3	1999
Singapore	0.9	1997	4.2	1999
Sri Lanka			0.4	1999
Taiwan Province of C	China		1.4	1999
Thailand	0.2	1997	1.3	1999
United Arab Emirates			0.7	1999
Central and Eastern E			0.7	1999
Russian Federation			0.5	1999
Ukraine			0.2	1999

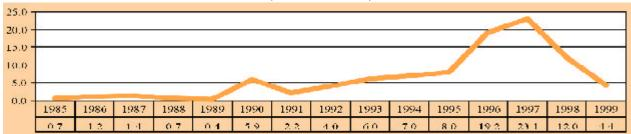
## <sup>a</sup> Approval data.

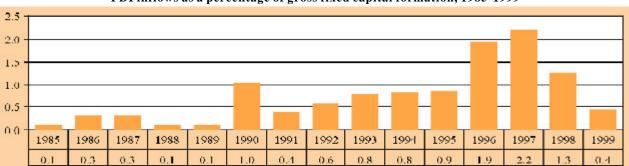
#### Inward FDI: industrial breakdown<sup>a</sup> (Millions of dollars)

Sector/industry	Inflows	Year	Inward stock	Year
Total	40.9	1997		
Primary	5.4	1997		
Agriculture, hunting,				
forestry and fishing	5.4	1997		
Secondary	7.4	1997		
Tertiary	28.0	1997		
Construction	3.4	1997		
Hotels and restaurants	8.6	1997		
Transport, storage and	l			
communications	13.9	1997		
<b>Business</b> activities	0.2	1997		
Other services	1.9	1997		

<sup>a</sup> Approval data.

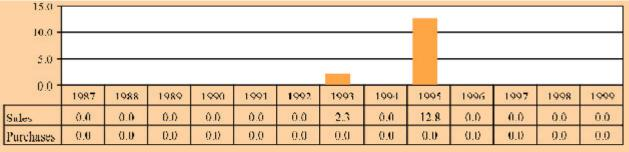
FDI inflows, 1985-1999 (Millions of dollars)





#### FDI inflows as a percentage of gross fixed capital formation, 1985-1999

Cross-border M&As, sales and purchases, 1987-1999 (Millions of dollars)



Sales 📕 Purchases

## Largest cross-border M&A deals, 1987-1999

Acquired compa	Industry	Acquiring compa	any Home economy	Value (\$ million)	Year
Nepal Arab Bk (H	<i>,</i> . <i>, , ,</i>		Deneladaah	11.0	1005
Bottlers Nepal Lte	Food and kindred pro	ducts Fraser and Neave	6		1995 1993
Bottlers Nepal Lte	Food and kindred pro-	ducts Fraser and Neave	01		1995
Nepal Arab Bk (E Bottlers Nepal Lte	irates Bk Int) <sup>a</sup> Commercial banks, ba companies Food and kindred pro-	ank holding National Bank of Bangledesh ducts Fraser and Neave Coca-Cola Pte	Bangledesh Singapore	11.9 2.3 0.9	1

<sup>a</sup> Privatization.

98

## BITs, 1 January 2000

DTTs, 1 January 2000

te of signature	Economy	Date of signature
Iay 1983	India	18 January 1987
October 1986	Mauritius	3 August 1999
August 1999	Norway	13 May 1996
Iarch 1993	Sri Lanka	6 July 1999
O	ctober 1986	ctober 1986 Mauritius
Au	gust 1999	gust 1999 Norway

## Largest foreign affiliates, 1999

Company	Home economy	Industry	Sales (\$ million)	Employment	Year of establishment
Hoechst Nepal Private Ltd.	France	Pharmaceutical preparations	5.6	304	1986
Nepal Hokke (Pvt.) Ltd.	Japan	Hotel	0.4 <sup>a</sup>	48	1991
Nepal Grindlays Bank Limited	Australia			380	1986
Hotel Himalaya Pte Ltd.	Japan	Hotel and motels		200	1987
Trans-Himalayan Tour	Japan	Tourism and hotel			1969

<sup>a</sup> Data refer to 1996.

## Other relevant information

- **Membership of relevant international agreements as of April 2001:** CREFAA, ICSID, MIGA, Observer government to the WTO.
- Address and website of investment promotion agency: Industrial Promotion Division

Ministry of Industry, Singha Durbar, Kathmandu; Tel: (977-1) 23 16 08/25 11 74; Fax: (977-1) 22 03 19

Fortune 500 investors: Aventis, Mitsui Fudosan.

Member of WAIPA as of March 2001: Yes