Sierra Leone



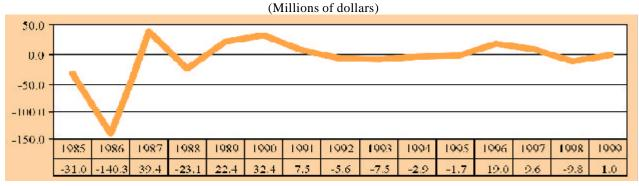
Area ('000 km ²):		71.7
Population (millions):	2000	4.9
Capital city:		Freetown
Official language:		English
Currency:		Leone
Exchange rate (period average):	1999	Le1,804.2=\$1
GDP in current prices (millions of dollars):	1999	669.4
Exports of goods and services (millions of dollars):	1995	269.0
Imports of goods and services (millions of dollars):	1999	129.2
Official development assistance (millions of dollars):	1999	59.9
External debt (millions of dollars):	1998	1,243

Inward FDI: geographical breakdown, by source (Millions of dollars)


Region/economy	Inflows	Year	Inward stock	Year
Developed econom	ies			
Belgium/Luxembo	ourg -0.03	1998		
France	0.2	1994		
Japan			0.8 a	1998
Sweden	0.8	1999		
United Kingdom	7.1	1988	3.1	1994
United States	-10.0	1998	60.0	1999
Developing econom	ies			
China			1.1 ^b	1995

a Approval/notified data.

FDI inflows, 1985-1999



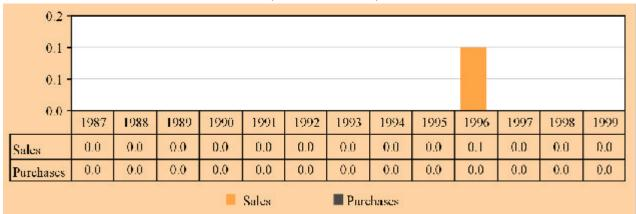
FDI inflows as a percentage of gross fixed capital formation, 1985-1999



b Approval data.

Cross-border M&As, sales and purchases, 1987-1999

(Millions of dollars)



Largest cross-border M&A deals, 1987-1999

Acquired company	Industry	Acquiring company	Home economy	Value (\$ million)	Year
Bennimix Food Co (Sierra Leone) ^a Gem World Ltd.	Food and kindred products Mining	Marz Chemicals Gold King	Lebanon	0.1	1996
		Consolidated Inc.	United States		1996
Sierra Rutile Ltd.	Mining	Renison Gold Corp.	Australia		1996

^a Privatization.

BITs, 1 January 2000

DTTs,	1	January	2000
-------	---	---------	------

Economy	Date of signature	Economy	Date of signature
Germany United Kingdom	8 April 1965 8 December 1981	Denmark India Norway United Kingdom	22 December 1954 23 June 1956 18 May 1955 19 December 1947

Largest foreign affiliates, 1999

Company	Home economy	Industry	Sales (\$ million)	Employment	Year of establishment
Person Zochonis Sierra Leone Ltd.	United Kingdom				

Other relevant information

- Membership of relevant international agreements as of April 2001: ICSID, MIGA, TRIMS, GATS, TRIPS.
- Address and website of investment promotion agency: Ministry of Trade, Industry and State Enterprises Ministerial Building, George Street, Freetown Tel: (232-22) 22 65 22; Fax: (232-22) 22 83 73
- Fortune 500 investors: None
- Member of WAIPA as of March 2001: Yes